

2016-17 MEN'S BASKETBALL

'16-17 SCHEDULE > 25-8 / 13-3

22-8 Overall, 11-2 Home, 11-6 Road, 3-0 Neutral NOVEMBER (4-2, 1-0 H, 3-2 R) 12...... at Marshall......69-81, L 16...... at Western Carolina 67-59, W 18.....vs. Jackson State (DH)84-75, W 26...... at Northern Kentucky 82-74, W **DECEMBER (5-3, 4-0 H, 1-3 R)** 1...... vs. Southern Wesleyan 92-55, W 6......vs. LIU Brooklyn79-56,W 10...... at Coastal Carolina................................. 67-70, L 13...... at Louisiana State 66-70, L 28...... vs. Truett McConnell 88-54, W JANUARY (6-1, 6-1 MEAC, 3-1 H, 3-0 R) 7.....vs. Maryland Eastern Shore* (DH)..... PPD 9...... vs. Delaware State* (DH) PPD 10...... vs. Delaware State* (DH) 68-69, L 11...... vs. Maryland Eastern Shore* (DH) 69-52, W 16...... at Hampton* (DH).......64-51, W 23......vs. Howard* (DH).......74-39, W 28.....vs. North Carolina A&T* (DH).....82-59, W 30...... at Delaware State* (DH)...... 82-74, W FEBRUARY (7-1, 7-1 MEAC, 3-1 H, 4-0 R) 4...... at Morgan State* (DH)...... 68-62, W 11.....vs. South Carolina State* (DH)..... 85-62, W 13......vs. Florida A&M* (DH)......78-73, W 18...... at Maryland Eastern Shore* (DH) 82-69, W 25...... vs. Bethune-Cookman* (DH) 78-63, W 27...... vs. Savannah State* (DH) 73-74, L MARCH (3-1, 0-1 MEAC, 0-0 H, 0-1 R, 3-0 N) 2...... at North Carolina A&T* (DH) 63-68, L 6......vs. Bethune-Cookman@............. 95-60, W 10...... vs. Md. Eastern Shore@ 77-49, W 15....... vs. UC Davis#6:40 P.M. -*- Conference Games (MEAC) -@- 2017 MEAC Basketball Tournament (The Scope, Norfolk, Va.)

WE ARE NCCU

-#- 2017 NCAA Division-I Men's Basketball Tournament, First Four (Dayton,Ohio)

-Spell out or say the full name "North Carolina Central University" in first reference, afterwards using "NCCU" or "N.C. Central" is appropriate for ensuing references. The use of "UNC Central" or "UNCC" is not accurate and using "Central" as a reference is not preferred.

NCCU EAGLES // 25-8, 13-3 MEAC, 3-0 NEUTRAL



Head Coach:... LeVelle Moton (NCCU, '96) Career Record:152-102 At NCCU: Same Last Game:..... W, 67-59 vs. Norfolk State (3/11/17)

2016-17 Statistical Leaders

Points:	Patrick Cole, 19.5
Rebounds:	Kyle Benton, 8.2
Assists.	Patrick Cole 5.7

MARCH 15 - 6:40 PM

UD ARENA - DAYTON, OHIO

UC DAVIS // 22-12, 11-5 BIG WEST, 6-3 NEUTRAL

AUDIO: WESTWOOD ONE // VIDEO: TRUTY // STATS: NCAA.COM



Head Coach: Jim Les (Bradley, '86)
Career Record: .. 216-228 At UC Davis: 86-100
Last Game: W, 50-47 vs. UC Irvine (3/12/17)
Last Meeting: First meeting.
Series:

2016-17 Statistical Leaders

Ht. PPG RPG

MISC

Points:	Brynton Lemar, 16.0
Rebounds:	Chima Moneke, 9.5
Acciete.	Darius Graham 33

#

10	Dajuan Graf	R-Sr	6-0	14.3	3.5	5.2 APG
3	Rashaun Madison	R-Sr	6-0	9.8	2.2	36.6% 3PT
11	Patrick Cole	R-Sr	6-5	19.5	7.0	5.7 APG
5	Del'vin Dickerson	R-Sr	6-7	8.3	4.8	17 Blocks
25	Kyle Benton	Sr	6-7	9.1	8.2	63.4% FG
RE	SERYES					
1	C.J. Wiggins	So	5-11	2.0	0.6	73.9% FT
13	Pablo Rivas	Jr	6-6	6.8	4.4	65.7% FG
21	Marius McAllister	R-Jr	6-4	1.3	1.0	66.7% FG
33	Ron Trapps	Sr	6-4	5.3	2.5	31.6% 3PT
34	Michael Wolfe	Jr	6-8	1.1	0.6	46.2% FG
42	Will Ransom	R-Sr	6-8	3.0	4.5	30 Blocks
55	John Guerra	So	6-2	0.7	0.5	80.0% FT

Yr.

STARTING FIVE:

- 1. The Eagles have one NCAA Division-II National Championship, defeating Southeast Missouri State 73-45 in 1989.
- **2.** NCCU's 13-game win streak from Jan. 11 to Feb. 25 is the second-longest win streak in the Division I era for the Eagles.
- 3. NCCU is 343-278 all-time against the MEAC.
- **4.** This is NCCU's second NCAA Tournament appearance, and third postseason trip in the D-I era.
- **5.** This is NCCU's first trip to Dayton, Ohio in the NCAA Tournament.

2016-17 NCCU MEN'S BASKETBALL • PAGE 2 2016-17 RECORD: 25-8, 13-3 MEAC

2015-2016 Total / Home / Away / Neutral Overall Record Last Year: 13-19 / 8-5 / 3-12 / 2-2MEAC Record Last Year: 7-9 / 4-4 / 3-5 / 0-0 Letterwinners Returning/Lost: 6/7 Starters Returning/Lost: 2/3

GENERAL

School NameNorth Carolina Central University
City/ZipDurham, NC 27707
Founded1910 by Dr. James E. Shepard
Enrollment 8,011
NicknameEagles
School ColorsMaroon & Gray
Arena Name McDougald-McLendon Arena
Capacity
National Affiliation NCAA Division I
Conference Mid-Eastern Athletic Conference
Interim ChancellorDr. Johnson O. Akinleye
Alma MaterAlabama A&M (1983)
Athletics Director Ingrid Wicker-McCree, Ed.D.
Alma Mater (Year) George Washington (1989)

HISTORY

First Year of Basketball
Overall All-Time Record1,188-963 (83 seasons)
NCAA Div. II Tourn. Record (Yrs) 10-6 (6 years)
Last Post-Season Opponent
Miami (National Invitation Tournament, 1st Round)
Result (Date) 75-71 Loss (March 17, 2015)

COACHING STAFF

Head Coach	LeVelle Moton
Alma Mater (Year)	NCCU (1996)
Record at NCCU (Years)	152-102 (8th year)
Career Record (Years)	152-102 (8th year)
Assistant Coach	Luke D'Alessio
Assistant Coach	Reggie Sharp
Assistant Coach	Eric Wilson
Director of Operations	Dan Tharp
Athletic Trainer	Colin Biegas

MEDIA RELATIONS

MBB Contact	Jonathan Duren
Work Phone	(919) 530-6892
Cell Phone	(919) 757-9747
E-Mail	jduren@nccu.edu
Twitter	
Instagram	NCCUAthletics
Wehsite	NCCUFaglePride com

= 2016-17 NCCU BASKETBALL ROSTER ==

No.	. Name	Yr.	Pos.	Ht.	Wt.	Hometown/Last School
0	Raekwon Harney	R-Jr.	G	6-0	175	Winston-Salem, N.C. / Louisburg Coll.
1	C.J. Wiggins	So.	G	5-11	170	Richmond, Va. / Benedictine Prep
3	Rashaun Madison	R-Sr.	G	6-0	175	Norfolk, Va. / New Mexico Jr. Coll.
5	Del'vin Dickerson	R-Sr.	F	6-5	215	Houston, Texas / Bowling Green
10	Dajuan Graf	R-Sr.	G	6-0	185	Charlotte, N.C. / Florida Gulf Coast Univ.
11	Patrick Cole	R-Sr.	G	6-5	210	Newark, N.J. / Siena Coll.
12	Alex Mills	Jr.	G	6-1	185	Laurens, S.C. / McLennan Comm. Coll.
13	Pablo Rivas	Jr.	F	6-6	210	Phoenix, Ariz. / Sheridan Coll.
14	Rashann London*	Jr.	G	6-2	185	Philadelphia, Pa. / Drexel Univ.
21	Marius McAllister	R-Jr.	F	6-5	205	Durham, N.C. / Hillside H.S.
25	Kyle Benton	Sr.	F	6-7	230	Long Beach, Calif. / San Bernardino Valley Comm. Coll.
32	Raasean Davis*	Jr.	F	6-8	250	Chicago, Ill. / Kent State
33	Ron Trapps	R-Sr.	G	6-4	200	Lancaster, S.C. / Coastal Carolina Univ.
34	Michael Wolfe	Jr.	F	6-8	195	Germantown, Md. / South Plains Coll.
42	Will Ransom	R-Sr.	F	6-8	230	Fort Worth, Texas / Illinois State Univ.
55	John Guerra	So.	G	6-2	205	Cary, N.C. / Navy

Head Coach: LeVelle Moton (NCCU, 1996)

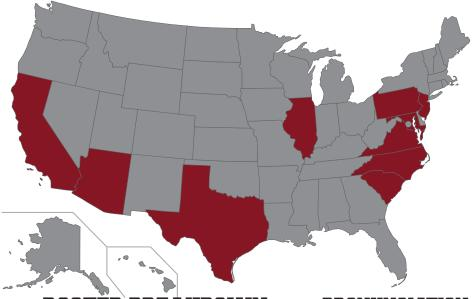
Assistant Coaches: Luke D'Alessio (The Catholic University of America, 1983),

Reggie Sharp (Auburn, 2000), Eric Wilson (Western Carolina, 2008)

Director of Operations: Dan Tharp (South Dakota, 2012)

Athletic Trainer: Colin Biegas (MTSU, 2016)

*- NCAA Transfer Rules



ROSTER BREAKDOWN **BY CLASS BY STATE**

SO. (2): Guerra, Wiggins AZ (1): Rivas JR (8): Benton, Davis, Harney, London, McAllister, Mills, Rivas, Wolfe

Sr (6): Cole, Dickerson, Graf, Madison, Ransom,

BY POSITION

G (9): Cole, Graf, Guerra, Harney, London, Madison, Mills, Trapps, Wiggins F (7): Benton, Davis, Dickerson, McAllister,

Ransom, Ransom, Wolfe

CA (1): Benton IL (1): Davis

MD (1): Wolfe **NJ (1):** Cole

NC (4): Graf, Guerra,

Harney, McAllister PA (1): London

SC (2): Mills, Trapps TX (2): Dickerson,

Ransom

VA (2): Madison, Wiggins

PRONUNCIATION

Head Coach: Luh-Vell MO-tun (LeVelle Moton) #0: Ray-kwon Harney (Raekwon Harney) #3: Ra-SHAUN Madison (Rashaun Madison) #10: Da-Waun Graf (Dajuan Graf) #21: Mahr-E-you McAllister (Marius McAllister) #55: John GAIR-ra (John Guerra)

<u> 2016-17 NCCU MEN'S BASKETBALL • PAGE 3</u> 2016-17 RECORD: 25-8, 13-3 MEAC

SCOUTING THE AGGIES

UC Davis makes its first NCAA Tournament appearance after emerging as the Big West Tournament champion. The Aggies finished second in the Big West with a conference record Year, 2013-14). He finished the regular season as of 11-5 and overall record of 21-12. UC Davis was the leading assist maker in the league with 5.8 per an impressive 11-0 at home, and a combined 10-12 away from home. The Aggies bring two All-Big West First Team players in Brynton Lemar and Chima Moneke, with Moneke also being named with 6.9 per outing. Moton coached the Eagles Newcomer of the Year in the league. Through to a 23-7 record, and are ranked as one of the the league tournament, Lemar leads the squad top-10 most improved in NCAA Division-I, and the in scoring with 16.0 points per game and also has 2.7 assists per outing, and Moneke is the leading rebounder with 9.5 caroms per game along with the Aggies' 50-47 championship win over Cal State per game. He was also one of the most efficient Fullerton with a game-high 20 points.

HELLO AGAIN!

NCCU is making its second NCAA Tournament **DEFESNE! DEFENSE!** appearance, and its third postseason appearance NCCU prides itself on defense, and for good reason in the Division-I era as the Eagles begin their journey in the First Four in Dayton, Ohio. NCCU's in the nation. NCCU is second in NCAA Division-I last NCAA tournament appearance was in 2014, in three-point defense, allowing just 29.0 percent when the Eagles fell to #3 Iowa State, 93-75. of made three-point attempts, and are 10th in The Eagles' last postseason appearance was field-goal percentage defense and 39.1 percent. an NIT trip to Miami (Fl.) where the Eagles were defeated 75-71.

CHAMPIONSHIP LOCKDOWN

NCCU helped to secure its MEAC Championship over Norfolk State by going on a remarkable 19-0 run in the second half, holding the Spartans In just six seasons as a Division I program - NCCU without a single point for over 11 minutes of play. The Eagles forced 14 missed shots and caused five turnovers from the 14:33 mark to 3:20 remaining campaigns, earned three MEAC regular-season in regulation.

THE ENVELOPE, PLEASE

NCCU earned three individual awards for the 2016-17 season as Patrick Cole was named MEAC Player of the Year as well as First Team All-MEAC, and head coach LeVelle Moton earned his second MEAC Coach of the Year award. Dajuan Graf was

also voted Second Team All-MEAC. Cole is just the third Eagle to be named conference Player of the Year following Moton (CIAA Player of the Year, 1995-96) and Jeremy Ingram (MEAC Player of the game, and that is good for 22nd in the nation in NCAA Division-I. He also finished third in scoring with 19.8 points per game, and fifth in rebounding Eagles also carried a 13-game win streak during the year. Graf finished the regular season as the second leading assist man in the MEAC with 5.2 per 14.5 points per contest. Brynton led the way in game, and was top-15 in scoring with 14.1 points shooters, making 47.8 percent of his shots, good for top-10 in the league.

as the Eagles are one of the best defensive teams The Eagles are also 22nd in scoring defense by allowing just 63.4 points per game, and that helped them to the 14th best scoring margin of 11.7 points per contest.

NEWCOMERS NO MORE

achieved full NCAA Division I membership in August 2011 - the Eagles have posted four 20-win championships (2013-14, 2014-15, 2016-17) and won two MEAC tournament championships (2014, 2017). Two seasons ago, NCCU participated in the NIT with a road game against the University of Miami.

NCCU VOTED FOURTH IN MEAC PRESEASON POLL. COLE SEC-OND TEAM

North Carolina Central University was voted fourth in the preseason poll by the league coaches and sports information directors. NCCU received 234 total points in the poll, and Patrick Cole (Newark, N.J.) was voted to the Second Team.

PROJECTED ORDER OF FINISH

2.	Howard (14) South Carolina State (9) Hampton (2) North Carolina Central	292 250	points
5. 6. 7. 8. 9. 10.	Norfolk State	203 182 141 140 136 123 121	points points points points points points points
13.	Florida A&M	. 50 լ	points



Preseason Player of the Year: James Daniel, III, Howard

First Team

G/F James Daniel, III- Howard G Eric Eaves- S.C. State G Jordan Potts- Bethune-Cookman G Sam Hunt- N.C. A&T G Marcel Boyd- Howard

> Second Team **G Patrick Cole- NCCU**

G Edward Stephens- S.C. State F Phillip Carr- Morgan State G Devin Morgan- Delaware State F Bakari Copeland- MDES

Third Team

G Troyce Manassa- Savannah State F Terry Harris, Jr.- Coppin State F Jordan Butler- Norfolk State G DeAndre Haywood- Delaware State G/F Damon Collins- Howard

CollegeInsider.com - Mid-Major Poll March 6, 2017

	Team	Record	Points
1.	Gonzaga (30)	30-1	774
2.	Wichita State	30-4	739
3.	Saint Mary's (1)	27-3	718
4.	UNCW	28-5	664
5.	Illinois State	27-6	647
6.	Vermont	28-5	612
7.	Monmouth	27-6	551
8.	ETSU	26-7	533
9.	UT Arlington	24-7	512
10.	Princeton	21-6	476
11.	Charleston	25-8	437
12.	New Mexico State	25-5	406
13.	Belmont	22-6	375
14.	Akron	24-7	373
15.	Florida Gulf Coast	26-7	368
16.	BYU	22-10	313
17.	Winthrop	26-6	303
18.	UNC Greensboro	25-9	234
19.	Oakland	24-8	202
20.	Valparaiso	24-8	199
21.	Bucknell	25-8	173
22.	South Dakota	22-10	88
23.	Texas Southern	20-11	75
24.	UNC Asheville	23-9	62
25.	CSU Bakersfield	21-8	56
D	atain a contra NOCH (40)		

Receiving votes: NCCU (19)

2016-17 MEAC Standings

Overall
25-8
17-16
14-16
14-16
13-16
14-20
11-20
10-22
8-24
10-22
10-24
7-23
3-29

- #- 2016-17 Regular-Season and Tournament Champion
- **@** Defending Regular-Season Champion
- \$- Defending Tournament Champion

2016-17 Weekly Honors

Nov. 21 - Patrick Cole, College Sports Madness and MEAC Player of the Week

Nov. 28 - Patrick Cole, College Sports Madness MEAC Player of the Week and MEAC Co-Player of the Week

Dec. 12 - Patrick Cole, MEAC Co-Player of the Week

Dec. 19- Patrick Cole, College Sports Madness MEAC Player of the Week and MEAC Co-Player of the Week

Will Ransom, MEAC Defensive Player of the Week

Jan. 2- Dajuan Graf, College Sports Madness MEAC Player of the Week

Will Ransom, MEAC Defensive Player of the Week

Jan. 16- Kyle Benton, MEAC Co-Defensive Player of the Week

Feb. 6- Patrick Cole, MEAC Player of the Week Feb. 13- Patrick Cole, MEAC Player of the Week Feb. 20- Kyle Benton, MEAC Defensive Player

Feb. 27- Kyle Benton, MEAC Defensive Player of the Week

2016-17 NCCU MEN'S BASKETBALL • PAGE 4 2016-17 RECORD: 25-8, 13-3 MEAC

NOTES, CONTINUED

NICE TO MEET YOU

NCCU played Northern Kentucky, Missouri, Ohio State, LSU, McNeese State and Truett-McConnell for the first time during the 2016-17 season, and the Eagles emerged with a 4-2 record against those schools with the only losses coming against OSU and LSU. This is NCCU's first meeting with UC Davis.

FLYING HIGH IN THE MEAC

NCCU sits in the top-four of every MEAC stat category except for one, and within the individual stat categories over 20 spots are taken up by Eagles. As a team, the Eagles are first in six separate categories. (Page 6)

HELPER, HELPER

Senior guards Patrick Cole and Dajuan Graf have been scoring the ball well this season, but they have also gotten their teammates involved as the top two assisters in the MEAC. Cole is first with 5.7 per game, followed by Graf at 5.2.

FROM DOWNTOWN!

Dajuan Graf and Ron Trapps were on target at Coppin State as the two guards combined to go 9-for-9 from the perimeter in an 86-77 win on Feb. 6. Trapps was 5-for-5 for 18 points, and Graf was 4-4 for 25 points.

WINDOW WASHERS

NCCU pulled down an incredible 56 rebounds against Montreat, with 26 offensive boards and 30 defensive caroms. That stacks up as the second-most rebounds in a game in the Division-I era for the Eagles, behind 57 against Barber-Scotia on Dec. 17, 2014.

BLOCK PARTY

The Eagles protected the paint on the road at Missouri as NCCU recorded eight blocks, tied for the seventh-most in a game in the Division-I era. Will Ransom swatted four by himself, which is tied for the third-most in a game in the same time frame.

HOW CAN I ASSIST YOU?

RECORD:

ALL GAMES

CONFERENCE

Opponents.....

Senior guard Patrick Cole dished out a career-high 13 assists against LIU Brooklyn, tied for the fifth-most in a single game alongside Nimrod Hilliard (at ETSU, Jan. 31, 2015) and all-time assists leader Emanuel Chapman (vs. Coppin State Jan. 26, 2013). Cole is currenly ranked in the Top-25 in assists the NCAA Division-I with 5.8 assists per game as of Feb. 17.

3200

OVERALL

13-3

13-3

GOING BACK-TO-BACK

Patrick Cole became the first two-time and back-to-back recipient of the MEAC Player of the Week honor from both the conference and College Sports Madness in the 2016-17 season on Monday, Nov. 28 after a strong four-game stretch from Nov. 14 to Nov. 26 with 23.0 points, 8.0 rebounds and 6.8 assists per game. Cole again earned back-to-back MEAC Player of the Week honors on Feb.13 after averaging 24.8 points, 6.0 rebounds and 5.5 assists over four games from Jan. 30 to Feb. 11, and he has been named MEAC Player of the Week in consecutive weeks three times now. Kyle Benton also has been named MEAC Defensive Player of the Week in back-to-back weeks as he averaged 9.8 boards per game with eight blocks and five steals from Feb. 13-25.

TRIPLE. DOUBLE

Patrick Cole made history when he recorded the first triple-double in the Division-I era for NCCU with 14 points, 12 rebounds and 10 assists against Jackson State. Dajuan Graf picked up a double-double in the same game with 15 points and 11 assists, making both players the first with double-digit assists since the 2014-15 season.

100%

Junior forward Pablo Rivas matched a rare feat of former Eagle Dominique Sutton against Western Carolina on Nov. 16, as he went 7-for-7 from the floor and 2-for-2 from the free throw line for 18 points and nine rebounds. He also put himself into a more exclusive group by joining Emmanuel Chapman as the only other Eagle to shoot 100 percent from the floor with a spotless three-point percentage as well. Rivas shot 100 percent from the floor a second time at Missouri, but missed one free throw for 16 points and six rebounds (6-6 FG, 4-5 FT).

NEUTRAL

0-0

 Ω - Ω

2016-17 NCCU Men's Basketball N.C. Central Season Box Score (as of Mar 07, 2017) Conference games

HOME

6-2

6-2

AWAY

7-1

7-1

377-944 .399 95-325 .292 159-240 .663 181 364 545 34.1 285 - 155 200 40 77 1008 63.0

			13-3			0-2	-			/ - 1					0-0					
1CE			0-0			0-0)			0-0					0-0					
			Total		3-Poir	nt	F-Thro	w		Rebou	ınds									
gp-gs	min	avg	fg-fga	fg%	3fg-fga	3fg%	ft-fta	ft%	off	def	tot	avg	pf	dq	a	to	blk	stl	pts	avg
16-16	573	35.8	99-251	.394	39-103	.379	79-101	.782	20	84	104	6.5	39	0	87	57	5	14	316	19.8
16-16	612	38.2	74-164	.451	14-40	.350	62-78	.795	12	58	70	4.4	25	0	93	43	1	19	224	14.0
in 16-16	364	22.8	55-93	.591	12-25	.480	33-51	.647	19	54	73	4.6	38	1	9	18	8	12	155	9.7
16-14	473	29.6	63-93	.677	0-0	.000	24-54	.444	59	75	134	8.4	38	0	3	16	20	14	150	9.4
n 16-16	478	29.9	50-155	.323	40-143	.280	6-12	.500	4	31	35	2.2	29	0	17	14	0	23	146	9.1
16-0	262	16.4	36-64	.563	4-12	.333	13-22	.591	24	41	65	4.1	36	1	4	11	11	5	89	5.6
16-0	221	13.8	25-65	.385	15-44	.341	6-9	.667	8	23	31	1.9	16	0	8	9	1	6	71	4.4
14-2	159	11.4	12-22	.545	0-0	.000	5-6	.833	24	16	40	2.9	24	0	0	6	9	2	29	2.1
8-0	32	4.0	2-8	.250	1-1	1.000	2-2	1.000	0	1	1	0.1	2	0	3	4	0	0	7	0.9
us 4-0	15	3.8	0-1	.000	0-1	.000	2-2	1.000	1	0	1	0.3	3	0	0	1	0	0	2	0.5
4-0	6	1.5	0-0	.000	0-0	.000	1-2	.500	1	0	1	0.3	3	0	0	1	0	0	1	0.3
4-0	5	1.3	0-0	.000	0-0	.000	0-0	.000	0	0	0	0.0	0	0	0	0	0	0	0	0.0
									23	41	64					8				
16	3200		416-916	.454	125-369	.339	233-339	.687	195	424	619	38.7	253	2	224	188	55	95	1190	74.4
	16-16 16-16 16-14 n 16-16 16-0 16-0 14-2 8-0 us 4-0 4-0	gp-gs min 16-16 573 16-16 612 in 16-16 364 16-14 473 n 16-16 478 16-0 262 16-0 221 14-2 159 8-0 32 us 4-0 15 4-0 6 4-0 5	gp-gs min avg 16-16 573 35.8 16-16 612 38.2 in 16-16 364 22.8 16-14 473 29.6 n 16-16 478 29.9 16-0 262 16.4 16-0 221 13.8 14-2 159 11.4 8-0 32 4.0 us 4-0 15 3.8 4-0 6 1.5 4-0 5 1.3	Total gp-gs min avg fg-fga 16-16 573 35.8 99-251 16-16 612 38.2 74-164 in 16-16 364 22.8 55-93 16-14 473 29.6 63-93 n 16-16 478 29.9 50-155 16-0 262 16.4 36-64 16-0 221 13.8 25-65 14-2 159 11.4 12-22 8-0 32 4.0 2-8 us 4-0 15 3.8 0-1 4-0 6 1.5 0-0 4-0 5 1.3 0-0	Total gp-gs min avg fg-fga fg% 16-16 573 35.8 99-251 .394 16-16 612 38.2 74-164 .451 in 16-16 364 22.8 55-93 .591 16-14 473 29.6 63-93 .677 n 16-16 478 29.9 50-155 .323 16-0 262 16.4 36-64 .563 16-0 221 13.8 25-65 .385 14-2 159 11.4 12-22 .545 8-0 32 4.0 2-8 .250 us 4-0 15 3.8 0-1 .000 4-0 6 1.5 0-0 .000 4-0 5 1.3 0-0 .000	Total 3-Poir gp-gs min avg fg-fga fg% 3fg-fga 16-16 573 35.8 99-251 .394 39-103 16-16 612 38.2 74-164 .451 14-40 in 16-16 364 22.8 55-93 .591 12-25 16-14 473 29.6 63-93 .677 0-0 n 16-16 478 29.9 50-155 .323 40-143 16-0 262 16.4 36-64 .563 4-12 16-0 221 13.8 25-65 .385 15-44 14-2 159 11.4 12-22 .545 0-0 8-0 32 4.0 2-8 .250 1-1 us 4-0 15 3.8 0-1 .000 0-1 4-0 6 1.5 0-0 .000 0-0 4-0 5 1.3 0-0<	Total 3-Point gp-gs min avg fg-fga fg% 3fg-fga 3fg% 16-16 573 35.8 99-251 .394 39-103 .379 16-16 612 38.2 74-164 .451 14-40 .350 in 16-16 364 22.8 55-93 .591 12-25 .480 n 16-16 478 29.9 50-155 .323 40-143 .280 n 16-0 262 16.4 36-64 .563 4-12 .333 16-0 221 13.8 25-65 .385 15-44 .341 14-2 159 11.4 12-22 .545 0-0 .000 8-0 32 4.0 2-8 .250 1-1 1.000 us 4-0 15 3.8 0-1 .000 0-0 .000 4-0 5 1.3 0-0 .000 0-0	Total Sep-gs min avg fg-fga fg% 3fg-fga 3fg% ft-fta	NCE	NCE	NCE	NCE	NCE	NCE	NCE	NCE	NCE	NCE Total 3-Point F-Throw Rebounds Rightary Rightary	No Fig. No F	No Figh No F

2016-17 NCCU MEN'S BASKETBALL • PAGE 5 2016-17 RECORD: 25-8, 13-3 MEAC

TRENDING THE EAGLES	CTX DTEDC	BY GAME ===			
TREADING THE EAGLES	JIANIENS	G G	G	G/F	G/F F/C
Record25-8	at Marshall	11/12/16 Graf		-	. DickersonRansom
	at Ohio Stato				. DickersonRansom
Home11-2	ai vvesiein caronn	a .11/16/16 Graf	Madison	Cole	. DickersonRansom
Away11-6		e11/18/16 Graf	Madison	Cole	. DickersonRansom
Neutral3-0		y11/26/16 Graf	Madison	Cole	. DickersonRansom
Overtime0-0	at Missouri				. DickersonRansom
StreakW3					DickersonRansom
Vs. Ranked Opp0-0					DickersonRansom
Games decided by $\leq 3 \dots 0-3$	VS. LIO DIOUKLYII				DickersonRansom
-	ar o o a o tar o ar o time				DickersonRansom
Games decided by $\leq 5 \dots 1-5$		12/13/16 Graf			. Dickerson wolfe . DickersonRansom
Leading at half19-2	T M O				DickersonRansom
Trailing at half4-6	ve Montreat				DickersonRansom
Tied at half2-0					. DickersonRansom
Leading with 5:00 left25-2					. DickersonRansom
Trailing with 5:00 left0-6		1/14/17 Graf			
Leading with 1:00 left25-0		1/16/17 Graf			
Trailing with 1:00 left0-8	المستعددة التعدد	1/23/17 Graf			
•	νς ΝΤ: Δχ.Ι	1/28/17 Graf	Madison	Cole	. DickersonBenton
Shooting $\geq 50\%$	at Detaware Stat	e .1/30/17 Graf			
Shooting less than 50% 17-8	J	2/4/17 Graf			
Opp. shoots $\geq 50\%$ 0-0		2/6/17 Graf			
Opp. shoots less than 50%25-8		2/11/17 Graf			
Wins rebound margin 20-1		2/13/17 Graf			
Wins turnover margin 16-2		ore 2/18/17 Graf			
November4-2	at Howara	2/20/17 Graf n .2/25/17 Graf			
December	VS. Detriane Gookina	te 2/27/17 Graf			
		3/2/17 Graf			
January6-1		n. 3/8/17 Graf			
February7-1		e3/10/17 Graf			
March3-1		3/11/17 Graf			
		ND LOWS =			
<u>TEAM</u>	4 4 4		INDIV	IDUAL	=
Most points scored 101 vs. Mo					ole at NKU (11/26/16)
Fewest points scored 56 at East		Upp. most points sco	orea	27, A. Bl	akeney at LSU (12/13/16) , D. Dickerson at MDES (2/18/17)
Most points allowed					
Fewest points allowed 39 vs. Hov Highest FG% 59.6% vs. Ja		Opp. Highest FG%		100% (6-6)	, J. Coleman at CCU (11/18/16)
Lowest FG%		Most rebounds		16, K. Be	enton vs. B-CU (2/27/17)
Highest FG% allowed 49.2% vs. Ja		Opp. most rebounds		16, J. Mc	Cullough vs. SWU (12/1/16)
Lowest FG% allowed 25.0% at I		Most field goals mad			
Highest 3PT% 55.6% vs. Ja					
Lowest 3PT% 12.5% vs. Md.					akeney at LSU (12/13/16)
Highest 3PT% allowed 54.5% vs. F		Most 3-pointers made	de	8, P. Col	e vs. N.C. A&T (1/28/17)
Lowest 3PT% allowed 6.3% vs. F				R. Madiso	on vs. Jackson St. (11/18/16)
Highest FT% 90.0% vs.		Opp. Most 3-pointers	s made	5, A. Ham	nilton vs. N.C. A&T (1/28/17)
1.000PSLE170 /1/9% at N	DEIDIK STATE HITHIT			T DI :II:	. (44/00/4/)

......T. Phillips at Missouri (11/28/16)

......W. Ransom (2x) last at LSU (12/13/16)

Most minutes 40, (10x) D. Graf last at NCAT (3/2/17)

Lowest FT%...... 42.9% at Norfolk State (1/14/17)

Most rebounds allowed....... 46 at Coastal Carolina (12/10/16)

Most rebounds 56 vs. Montreat (12/30/16)

Fewest rebounds allowed 24 vs. S.C. State (2/11/17)

Fewest turnovers 3 at North Carolina A&T (3/2/17)

Fewest assists...... 7 at Hampton (1/16/17)

Most turnovers forced.......... 21 vs. Montreat(12/30/16)

2016-17 NCCU MEN'S BASKETBALL • PAGE 6 2016-17 RECORD: 25-8, 13-3 MEAC

ABOUT THE 2015-16 SEASON

-NCCU went 8-5 at McDougald-McLendon Arena, securing its seventh consecutive winning season at home.

- Led by returner Rashaun Madison, NCCU topped the MEAC in three-point percentage with 34.8 percent of attempts made.

-NCCU once again was one of the best defensive teams in the league, allowing just 69.8 points per game, good for second in the conference.

THE NEW NEST

McDougald-McLendon Arena received some renovations during the offseason before the 2015-16 season, and now boasts the most biomechanically-sophisticated maple sports floor system in the state of North Carolina. The facility also received high-efficiency LED lights from Cree, Inc. as part of a UNC system-wide project, and has a center-hung Daktronics videoboard. For more information on the renovations, visit NCCUEaglePride.

NATION'S SECOND-LONGEST HOME WIN STREAK

NCCU held a 38-game home win streak, which ranked second in Division I behind Arizona. The Eagles had not lost at home since Dec. 4, 2012 (Eastern Kentucky, 57-63). The last MEAC team to beat NCCU in Durham was Savannah State on Feb. 11, 2012 (67-57) before Howard ended the streak on Dec. 7, 2015 (71-69). NCCU defeated 26 consecutive conference opponents during the run.

WE MUST PROTECT THE NEST

During the 2013-14 season, North Carolina Central University went unbeaten at home going 14-0, marking that feat for the first time since the 1997-98 campaign. The Eagles have now gone undefeated at home in consecutive seasons for the first time in school history.

2016-17: 11-2 2014-15: 12-0 2013-14: 14-0 1989-90: 13-0 1997-98: 12-0 1987-88: 12-1 1992-93: 11-1 1993-94: 11-1 1995-96: 11-1 1988-89: 9-1

NEST HAS BEEN PROTECTED

In Moton's six seasons, the Eagles have done just that - Protect the Nest, compiling a 81-20 home record during his coaching career. Here's how NCCU has fared at home

career. Here's how NC since 2009: 2009-10: 7-4 (.636) 2010-11: 9-4 (.692) 2011-12: 8-3 (.727) 2012-13: 12-2 (.857) 2013-14: 14-0 (1.000) 2014-15: 12-0 (1.000) 2015-16: 8-5 (.615) 2016-17: 11-2 (.846) 2014-15: 12-0 (1.000) 2015-16: 8-5 (.615) 2016-17: 11-2 (.846) 2011-18: 2014-19: 2 Total: 81-20 (.801)

NCCU VS. MEAC

Now that NCCU is back and established in the conference that it helped start back in 1970, the Eagles are 343-278 against MEAC opponents all-time.

Bethune-Cookman	b
Coppin State	9-4
Delaware State	
Florida A&M	14-2
Hampton	47-32
Howard	
Maryland Eastern Shore	24-16
Morgan State	50-40
Norfolk State	
North Carolina A&T	72-78
Savannah State	12-9
South Carolina State	28-20

MOTON SITS AMONG NCCU TOP 5 IN WINS

Head coach LeVelle Moton recorded his 100th victory against S.C. State on Jan. 10, 2015, becoming the fifth coach in NCCU men's basketball history to reach the 100-win milestone. Here is a list of the coaches with the most wins in program history:

Most Victories	W	L	Pct.	<u>Years</u>
1. Floyd Brown	251	194	.564	1952-70
2. John McLendo	n 239	68		1940-52
3. Gregory Jacks			.678	1991-00
4. LeVelle Moton	152	102	.598	2009-
5. Michael Berna	rd115	56	.673	1985-91

20-WIN SEASONS

Head Coach LeVelle Moton joined rare company during the 2016-17 season as just the second coach to have four 20win seasons along with coach John B. McLendon. During the 2014-15 season, NCCU earned a third consecutive 20-win season, something that has not happened for the Eagles since 1990 under the direction of head coach Michael Bernard. McLendon was the only other coach to lead the Eagles to three straight 20-win seasons from 1948-51. Here's a look at all 18 of NCCU's 20-win seasons.

Year	Coach	W	L	Pct
1939-40	William Burghard	t22	4	.846
1946-47	John McLendon	20	5	.800
1948-49	John McLendon	25	5	.833
1949-50	John McLendon	24	5	.828
1950-51	John McLendon	28	7	.800
1953-54	Floyd Brown	24	7	.774
1954-55	Floyd Brown	20	7	.741
1956-57#	Floyd Brown	23	6	.793
1987-88%	Michael Bernard	26	3	.896
1988-89\$	Michael Bernard	28	4	.875
1989-90%	Michael Bernard	23	5	.821
1992-93&	Gregory Jackson	26	4	.867
1993-94	Gregory Jackson	20	5	.800
1995-96%	Gregory Jackson	20	7	.741
1996-97%	Gregory Jackson	20	6	.769
2012-13	LeVelle Moton	22	9	.709
2013-140	LeVelle Moton	28	6	.823
2014-15!	LeVelle Moton	25	8	.757
<u>2016-17@</u>	LeVelle Moton	25	8	<u>.757</u>
20-win se	asons = 19			

#-Advanced to Second Round of NCAA Playoffs %-Advanced to NCAA Regional Championships &-Advanced to NCAA Quarterfinals / "Elite Eight"

\$-Won the NCAA Division II National Championship **@-Won MEAC Regular Season & Tournament** !- Won MEAC Regular Season

EXCIPCIN THE MEXC

EAULES IN THE ME	AU
CATEGORY NCCU	MEAC
Points Per Game	2nd
Opp. Pts Per Game 63.4	1st
Scoring Margin +11.7	1st
Field Goal Pct. 45.7%	1st
Opp. Field Goal Pct. 39.1%	1st
3-Point FG Pct. 34.0%	4th
Opp. 3-Point FG Pct. 29.0%	2nd
Free Throw Pct	5th
Rebounds Per Game 38.8	3rd
Opp. Rebounds Per Game 35.9	2nd
Rebound Margin+2.9	1st
Blocks Per Game 3.4	4th
Assists Per Game 14.1	2nd
Steals Per Game 6.0	4th
Turnover Margin+1.8	1st
Individual Ranking in MEAC:	
Scoring Patrick Cole - 19.5 ppg (2nd) Dajuan Graf - 14.3 ppg (14th)	
Rebounding Patrick Cole - 7 0 rng (3rd)	

Patrick Cole - 7.0 rpg (3rd) Field Goal Percentage Del'vin Dickerson - 53.6 (3rd) Dajuan Graf - 49.1 (6th) Assists

Patrick Cole - 5.7 apg (1st) Dajuan Graf - 5.2 apg (2nd) Free-throw Percentage
Dajuan Graf - 78.0% (9th)
Patrick Cole - 75.2% (15th)

Steals

Rashaun Madison - 1.2 (8th) Dajuan Graf - 1.2 (9th) Three-Point Field Goal Percentage

Patrick Cole - 35.6 (15th)
Three-Point Field Goals Made Rashaun Madison - 2.7, 89 (3rd) Patrick Cole - 2.1, 66 (14th) **Blocked Shots**

Will Ransom - 1.0, 30 (12th) Assists/Turnover Ratio Dajuan Graf - 1.9 (4th) Patrick Cole - 1.5 (10th) Offensive Rebounds

Will Ransom - 1.9 (10th) **Defensive Rebounds** Patrick Cole - 5.8 (2nd) Minutes Played
Dajuan Graf - 35.4 (4th)
Patrick Cole - 35.2 (5th)

Around the MEAC
CIT, Monday, March 13 Norfolk State at Liberty7:00 PM
CBI, Wednesday, March 15 Hampton at Coastal CarolinaTBA
NCCU vs. UC Davis

2016-17 NCCU MEN'S BASKETBALL • PAGE 7 2016-17 RECORD: 25-8, 13-3 MEAC

INDIVIDUAL SEASON AND CAREER HIGHS

	INDITIDUAL GEASON			
<u>2016-1</u>		<u>2016-1'</u>		<u>Career</u>
	kwon Harney		rius McAllister	
Pts	3 vs. Montreat (12/30/16)Same	Pts	6 vs. Truett McConnell (12/28/16)7 vs. Montreat (1	
Rebs	Same	Rebs	4 at McNeese State (12/17/16)	
Asts	2 vs. Southern Wesleyan (12/1/16)Same	Asts	2 vs. Truett McConnell (12/28/16)	Same
Blks	Same	Blks	1 vs. Montreat (12	(29/15)
Stls	1 vs. Southern Wesleyan (12/1/16)Same	Stls	1 vs. Truett McConnell (12/28/16) 2 vs. Montreat (1	
Mins	9 vs. Southern Wesleyan (12/1/16)Same	Mins	15 vs. Truett McConnell (12/28/16) 18 vs. Montreat (1	
	, 101 Countries 11 11 20 10 juin (12, 1, 10, 11 11 11 11 11 11 11 11 11 11 11 11 11	111113	10 vs. Track Mosellinek (12/26/10) 10 vs. Monkiedt (1.	2,27,10,
1 - C.J.	Wiggins	25 - Kvl	e Benton	
Pts	12 vs. Montreat (12/30/16) 17 vs. Montreat (12/29/15)	Pts	18 vs. Savannah State (2/27/17)	Same
Rebs	3 vs. Truett McConnell (12/30/16)	Rebs	16 vs. Savannah State (2/27/17)	
Asts	7 vs. Southern Wesleyan (12/1/16)Same		3 vs. Montreat (12/30/16)	
		Asts		
Blks	None	Blks	4 vs. Bethune-Cookman (2/25/17)	
Stls	2 (2x) last vs. Montreat (12/30/16)Same	Stls	3 (2x) last vs. Florida A&M (2/13/17)	
Mins	19 vs. Southern Wesleyan (12/1/16)29 vs. Norfolk State (3/9/16)	Mins	39 at Norfolk State (1/14/17)	39 (2x)
	haun Madison		n Trapps	
Pts	24 vs. Jackson State (11/18/16)Same	Pts	18 last at Coppin State (2/6/17)	
Rebs	5 (2x) last at Delaware State (1/30/17) 5 (4x)	Rebs	10 at Marshall (11/12/16)	Same
Asts	2 (5x) last at Howard (2/20/17)	Asts	3 (2x) last vs. Truett McConnell (12/28/16)	Same
Blks	None	Blks	1 (2x) last vs. Howard (1/23/17)	Same
Stls	4 vs. Bethune-Cookman (2/25/17) 9 vs. Montreat (12/29/15)	Stls	3 vs. Montreat (12/30/16)	
Mins	40 vs. Jackson State (11/18/16)	Mins	31 at Ohio State (11/14/16)	
IVIII 13	40 VS. Jackson State (11/10/10)	IVIIIIS	31 at 01110 State (11/14/10)	Jaille
5 - Del'	vin Dickerson	34 - Mid	hael Wolfe	
Pts	23 vs. LIU Brooklyn (12/6/16)Same	Pts	9 vs. Southern Wesleyan (12/1/16)	Samo
Rebs	11 vs. Bethune-Cookman (2/25/17)Same	Rebs		
			3 vs. Southern Wesleyan (12/1/16)	
Asts	2 (3x) last at North Carolina A&T (3/2/17)	Asts		
Blks	2 (4x) last vs. Florida A&M (2/13/17)Same	Blks	1 at Missouri (11/28/16)	
Stls	2 (4x) last at Md. Eastern Shore (2/18/17)Same	Stls	1 at McNeese State (12/17/16)	
Mins	34 at Coppin State (2/6/17)Same	Mins	9 vs. Southern Wesleyan (12/1/16)	Same
10 - Da	juan Graf		l Ransom	
Pts	26 vs. Truett McConnell (12/28/16)Same	Pts	11 vs. Jackson State (11/18/16)	
Rebs	9 vs. Md. Eastern Shore (1/11/17)Same	Rebs	14 vs. Truett McConnell (12/28/16)	Same
Asts	11 vs. Jackson State (11/18/16)Same	Asts	1 (3x) last vs. Bethune-Cookman (3/8/17)	Same
Blks	1 vs. S.C. State (2/11/17)	Blks	4 (2x) last at LSU (12/13/16)	Same
Stls	3 at East Carolina (12/3/16)	Stls	2 (4x) last vs. Md. Eastern Shore (1/11/17)	
Mins	40 (10x) last at North Carolina A&T (3/2/17) 40 (12x)	Mins	34 at LSU (12/13/16)	
1411113	40 (10x) tast at 1401th out of the AQT (0/2/17) 40 (12x)	1411113	54 dt 250 (12/10/10)	Juille
11 - Pat	trick Cole	55 - Joh	nn Guerra	
Pts	32 at Northern Kentucky (11/26/16)Same	Pts	3 vs. Bethune-Cookman (3/8/17)	Same
Rebs	12 (2x) last at Missouri (11/28/16)	Rebs	2 (2x) last vs. MDES (3/10/16)	
Asts	13 vs. LIU Brooklyn (12/6/16)	Asts	1 vs. Montreat (12/30/16)	
Blks	2 vs. North Carolina A&T (1/28/17)Same	Blks		
Stls	5 vs. MDES (3/10/17)Same	Stls		
Mins	40 (8x) last at North Carolina A&T (3/2/17) 40 (11x)	Mins	4 (2x) last 7vs. Bethune-Cookman (3/8/17)	Same
12 - Ale	ex Mills			
Pts	N/ASame			
Rebs	N/ASame			
Asts	N/ASame			
Blks	N/ASame			
Stls	N/A Same			
Mins	N/A			
1411112	N/A			
10 Del	hle Divas			
	blo Rivas			
Pts	19 vs. Southern Wesleyan (12/1/16)Same			
Rebs	10 vs. Montreat (12/28/16)			
Asts	1 (7x) last vs. North Carolina A&T (1/28/17)Same			
Blks	3 vs. Southern Wesleyan (12/1/16)Same			
Stls	1 (10x) last vs. S.C. State (2/11/17)			
Minc	30 (2x) Last at Hampton (1/16/17) Samo	l		

Stls Mins

30 (2x) last at Hampton (1/16/17)......Same

2016-17 NCCU MEN'S BASKETBALL • PAGE 8 2016-17 RECORD: 25-8. 13-3 MEAC

LAST TWO GAMES

Official Basketball Box Score -- Game Totals -- Final Statistics Md. Eastern Shore vs N.C. Central 3/10/17 6:00pm at Scope Arena - Norfolk, Va.

Total 3-Ptr

Total 3-Ptr

Md. Eastern Shore 49 • 15-16

						000.								
##	Player	FG-FGA	FG-FGA	FT-FTA	Off	Def	Tot	PF	TP	Α	TO	Blk	StI	Min
01	SEYLAN, Marc *	2-3	0-0	0-1	1	3	4	0	4	0	0	0	0	9
03	MCINTOSH,Logan *	1-5	1-2	0-0	1	2	3	1	3	1	3	1	0	29
20	CALDWELL, Dontae *	0-8	0-3	2-4	0	3	3	4	2	1	1	0	1	25
21	COPELAND, Bakari *	5-11	1-4	4-5	0	3	3	3	15	1	5	0	0	34
35	TAYLOR, Isaac *	1-3	0-0	0-0	1	0	1	1	2	0	2	0	0	8
00	ANDINO,Ryan	2-7	1-5	0-0	0	0	0	0	5	1	2	1	0	32
02	RIVERA, Thomas	2-7	1-5	2-2	0	3	3	3	7	1	1	0	0	17
15	JONES, Tyler	3-10	0-3	2-2	2	4	6	1	8	0	1	0	2	28
23	CHAMBERS, Michael	1-3	0-2	1-1	0	1	1	3	3	0	0	0	0	4
24	PECK, Derrico	0-0	0-0	0-0	0	2	2	2	0	0	0	0	0	14
	Team				3	2	5							
	Totals	17-57	4-24	11-15	8	23	31	18	49	5	15	2	3	200
	rotais	1 . , . ,					٠.,			_		-	۰,	

Rebounds

FG % 1st Half: 8-28 28.6% 2nd half: 9-29 31.0% Game: 17-57 29.8% Deadborn SFG % 1st Half: 2-14 14.3% 2nd half: 2-10 20.0% Game: 4-24 16.7% Rebount

N.C. Central 79 • 24-8

		iotai	J=F11		. Ker	Jour	us .							
##	Player	FG-FGA	FG-FGA	FT-FTA	Off	Def	Tot	PF	TP	Α	TO	Blk	StI	Min
03	MADISON, Rashaun *	1-4	1-4	0-0	0	4	4	4	3	1	0	0	0	21
05	DICKERSON, Del'vin *	4-8	0-2	3-4	3	5	8	3	11	0	0	1	1	20
10	GRAF, Dajuan *	6-10	0-0	2-2	0	2	2	1	14	4	1	0	1	35
11	COLE, Patrick *	7-20	3-5	4-6	0	7	7	0	21	6	3	0	5	36
25	BENTON, Kyle *	4-6	0-0	4-7	4	4	8	1	12	1	0	1	1	26
01	WIGGINS, C.J.	0-1	0-1	0-0	0	0	0	0	0	1	2	0	0	4
13	RIVAS, Pablo	5-7	0-1	0-0	1	5	6	2	10	0	0	0	0	18
21	McALLISTER, Marius	0-0	0-0	0-0	0	0	0	0	0	0	1	0	0	2
33	TRAPPS, Ron	1-4	1-4	0-0	2	1	3	0	3	1	0	0	0	18
34	WOLFE, Michael	0-0	0-0	1-2	0	0	0	1	1	0	0	0	0	3
42	RANSOM, Will	0-2	0-0	0-1	1	4	5	2	0	0	0	0	0	14
55	GUERRA, John	1-1	0-0	2-2	1	1	2	1	4	0	0	0	1	3
	Team				2	1	3							
	Totals	29-63	5-17	16-24	14	34	48	15	79	14	7	2	9	200

FG % 1st Half: 15-36 41.7% 2nd half: 14-27 51.9% Game: 29-63 46.0% Deadbe 3FG % 1st Half: 2-7 28.6% 2nd half: 3-10 30.0% Game: 5-17 29.4% Reboun FT% 1st Half: 6-10 60.0% 2nd half: 10-14 71.4% Game: 16-24 66.7% 5.1

Officials: William Humes, Haywood Bostic and Mel Cheatum Technical fouls: Md. Eastern Shore-None. N.C. Central-None.

Attendance: Semifinals - MEAC Men's Tournament

 Score by periods
 1st
 2nd
 Total

 Md. Eastern Shore
 21
 28
 49

 N.C. Central
 38
 41
 79

Eagles Fly past Hawks to Final

NORFOLK, Va. – North Carolina Central University endured a 30-plus minute delay due to a shot clock malfunction in the first half, but that couldn't stop the Eagles' momentum as they advanced past Maryland Eastern Shore into the championship, 77-49 on Friday, March 10 at Scope Arena.

NCCU (24-8) opened the game on a 10-0 run and that set the tone for the Eagles for the rest of the game. NCCU led MDES (15-16) 14-2 when the shot clock above the goal where the Eagles were attacking went out at the 13:27 minute mark in the first half, and both sides had to wait over a half hour for a solution.

Eventually the timer came back on, and the Eagles went on to take a commanding 38-21 lead at the break after a big three-pointer from Patrick Cole (Newark, N.J.) with less than 10 seconds remaining in the half.

The Eagles opened the second half on a 21-4 run to lead 60-25 with 12:33 to play, and saw out the victory from there. Cole finished with a gamehigh 21 points with seven rebounds and six assists, and he was one of five Eagles with a double-digit point total.

Dajuan Graf (Charlotte, N.C.) had 14 points with four assists, and Kyle Benton (Long Beach, Calif.) had 12 points and a joint game-high eight rebounds shared with Del'vin Dickerson (Houston, Texas). Dickerson collected 11 points, followed by Pablo Rivas (Phoenix, Ariz.) who finished with 10 points and six boards.

Bakari Copeland (Decatur, Ga.) led MDES with 15 points.

Official Basketball Box Score -- Game Totals -- Final Statistics Norfolk State vs N.C. Central 3/11/17 1:00pm at Scope Arena - Norfolk, Va.

Norfolk State 59 • 17-16

		. !	otai	3-Ptr		Rei	ooun	ıas į							
##	Player	FG	-FGA	FG-FGA	FT-FTA	Off	Def	Tot	PF	TP	Α	TO	Blk	StI	Min
22	LONG, Alex	4	4-9	0-0	0-0	3	1	4	2	8	1	2	0	1	22
45	BUTLER, Jordan		1-4	0-0	0-0	1	6	7	4	2	1	2	2	0	30
02	ROBINSON, Zaynah	7	-19	2-5	2-2	2	4	6	4	18	4	3	0	1	40-
03	WADE, Jonathan	2	-10	1-5	0-0	0	3	3	3	5	2	2	1	0	34
11	OKORO, Kerwin	4	-11	3-7	1-1	2	2	4	3	12	2	2	0	0	24
04	GOSS,Micah	(O-C	0-0	0-0	0	0	0	0	0	0	0	0	0	0+
05	GELLINEAU, Bryan	:	2-3	0-0	0-0	2	1	3	1	4	0	1	0	1	12
13	ALLEN, Stavian	-	1-2	0-0	0-0	1	0	1	0	2	0	1	0	0	3
24	WILLIAMS, Kyle	2	2-7	1-3	3-3	2	8	10	2	8	0	4	0	1	22
44	ROBINSON, Dan	(0-0	0-0	0-0	2	2	4	1	0	1	0	0	0	13
	Team					0	2	2							
	Totals	23	3-65	7-20	6-6	15	29	44	20	59	11	17	3	4	200

FG % 1st Half: 14-33 42.4% 2nd half: 9-32 28.1% Game: 23-65 35.4% Deadt 3FG % 1st Half: 4-10 40.0% 2nd half: 3-10 30.0% Game: 7-20 35.0% Rebound 16.1%

Total 2 Dtr

N.C. Central 67 • 25-8

			10141				000.								
##	Player		FG-FGA	FG-FGA	FT-FTA	Off	Def	Tot	PF	TP	Α	TO	Blk	StI	Min
05	DICKERSON, Del'vin	f	2-7	0-3	3-4	1	6	7	0	7	1	0	0	0	24
25	BENTON, Kyle	f	2-9	0-0	4-6	4	4	8	2	8	0	0	2	0	37
03	MADISON, Rashaun	g	4-7	3-6	1-2	0	4	4	0	12	0	2	0	3	36
10	GRAF, Dajuan	g	6-10	1-1	4-6	1	2	3	0	17	4	2	0	2	39
11	COLE, Patrick	g	6-20	1-5	5-7	2	6	8	3	18	3	4	1	1	37
13	RIVAS, Pablo		2-3	0-0	1-2	1	4	5	2	5	1	1	0	1	17
33	TRAPPS, Ron		0-0	0-0	0-0	0	0	0	0	0	1	0	0	0	8
42	RANSOM, WIII		0-0	0-0	0-0	0	0	0	0	0	0	0	0	0	2
	Team					1	1	2				1			
	Totals	П	22-56	5-15	18-27	10	27	37	7	67	10	10	3	7	200

FG % 1st Half: 12-28 42-9% 2nd half: 10-28 35.7% Game: 22-56 39.3% Deads: 3FG % 1st Half: 2-8 25.0% 2nd half: 3-7 42-9% Game: 5-15 33.3% Rebount T% 1st Half: 9-13 69-2% 2nd half: 9-14 64.3% Game: 18-27 66.7% 3

Officials: Terry Moore, Que'z Crawford & Jack Sanders Technical fouls: Norfolk State-None. N.C. Central-None.

Attendance: MEAC Men's Tournament Championship

Score by periods	- 11	1st	2nd	Total
Norfolk State	- :	38	21	59
N.C. Central		35	32	67

NCCU Eagles Punch Ticket to NCAA Tournament

NORFOLK, Va. – North Carolina Central University had to battle Norfolk State for every point in the first half, but a 19-0 run in the second half proved to be the difference as the Eagles won the 2017 MEAC Tournament Championship for the second time in the Division-I era, 67-59 on Saturday, March 11 at Scope Arena.

NCCU (25-8) has now won both of its championship appearances in the Division-I era, and will make its second NCAA Tournament appearance, following the Eagles' inaugural trip in 2014.

The first 20 minutes was a back-and-forth affair with both teams trading buckets, and neither leading by more than six points. NCCU had a clean look at the bucket at the end of the first half, but a three-pointer came up just a bit short and the Eagles went to the half trailing NSU (17-16) 38-35.

The second half began by following the same trend, but at the 13:49 mark the Eagles took the lead 47-46 and didn't look back. NCCU held the Spartans scoreless for 11 consecutive minutes, and forced 14 missed shots and five turnovers.

Patrick Cole (Newark, N.J.) posted a joint game-high 18 points with eight rebounds and three assists, followed by Dajuan Graf (Charlotte, N.C.) with 17 points and four assists. Rashaun Madison (Norfolk, Va.) was the third Eagle in double-digits with 12 points and three made trey. Kyle Benton (Long Beach, Calif.) was close to a double-double with eight points and eight boards, as was Del'vin Dickerson (Houston, Texas) with seven points and seven rebounds.

Zaynah Robinson (Atlanta, Ga.) led the Spartans with 18 points and six rebounds with four assists, and Kerwin Okoro (Bronx, N.Y.) was another top performer with 12 points.

Cole was named the Most Outstanding Player of the tournament, and head coach LeVelle Moton was named the tournament's Most Outstanding Coach. Graf rounded out the individual honors by joining Cole on the All-Tournament Team.

<u> 2016-17 NCCU MEN'S BASKETBALL • PAGE 9</u> 2016-17 RECORD: 25-8. 13-3 MEAC

MISC. STATS

Double-Figure Scoring	9	
	2016-17	Career
Patrick Cole	30	47
Dajuan Graf	29	38
Rashaun Madison	15	24
Del'vin Dickerson Kyle Benton	I Z 10	10
Pablo Rivas	10	0
Ron Trapps		
Will Ransom		
C.J. Wiggins	1	4
30-Plus Points		
	2016-17	Career
Patrick Cole		
20-Plus Points		
	2016-17	Career
Patrick Cole	14	20
Dajuan Graf	4	5
Del'vin Dickerson		
Rashaun Madison	Z	5
Triple-Doubles	2016-17	C
Patrick Cole	2016-17 1	Career
Double-Doubles	1	
Double Doubles	2016-17	Career
Patrick Cole	9	9
Kyle Benton	3	6
Dajuan Graf	2	2
Del'vin Dickerson	1	1
Ron Trapps	1	1
Games Led NCCU In S	coring	
	2016-17	
Patrick Cole	22	32
Dajuan Graf Rashaun Madison	7	10
Del'vin Dickerson	3	6
Kyle Benton		
Tyte Denton		
Games Led NCCII In R	ehounding	
Games Led NCCU In R	ebounding 2016-17	Career
Games Led NCCU In R Kyle Benton	ebounding 2016-17	Career 24
Kyle Benton Patrick Cole	ebounding 2016-17 12 11	24 14
Kyle Benton Patrick Cole Del'vin Dickerson	ebounding 2016-17 12 114	24 14 4
Kyle Benton Patrick Cole Del'vin Dickerson Will Ransom	ebounding 2016-17 12 11 44	24 14 4
Kyle Benton Patrick Cole Del'vin Dickerson Will Ransom Pablo Rivas	ebounding 2016-17 12 11 4 4 3	24 14 4 3
Kyle Benton Patrick Cole Del'vin Dickerson Will Ransom Pablo Rivas Dajuan Graf	ebounding 2016-17 12 11 44 4	24 4 4 3
Kyle Benton Patrick Cole Del'vin Dickerson Will Ransom Pablo Rivas Dajuan Graf Ron Trapps	ebounding 2016-17 12114 444	24 4 4 3
Kyle Benton Patrick Cole Del'vin Dickerson Will Ransom Pablo Rivas Dajuan Graf	ebounding 2016-171211443222	24 14 4 3 3
Kyle Benton	ebounding 2016-17124432222	24 14 4 3 3
Kyle Benton	ebounding 2016-17124432222	24 14 3 3 2 Career
Kyle Benton Patrick Cole Del'vin Dickerson Will Ransom Pablo Rivas Dajuan Graf Ron Trapps Double-Figure Rebour Kyle Benton Patrick Cole Will Ransom	ebounding 2016-17	24
Kyle Benton	ebounding 2016-17	24
Kyle Benton Patrick Cole Del'vin Dickerson Will Ransom Pablo Rivas Dajuan Graf Ron Trapps Double-Figure Reboun Kyle Benton Patrick Cole Will Ransom Del'vin Dickerson Ron Trapps	ebounding 2016-17	24432 Career11737
Kyle Benton Patrick Cole Del'vin Dickerson Will Ransom Pablo Rivas Dajuan Graf Ron Trapps Double-Figure Reboun Kyle Benton Patrick Cole Will Ransom Del'vin Dickerson Ron Trapps Pablo Rivas	ebounding 2016-17	24432 Career11737
Kyle Benton Patrick Cole Del'vin Dickerson Will Ransom Pablo Rivas Dajuan Graf Ron Trapps Double-Figure Reboun Kyle Benton Patrick Cole Will Ransom Del'vin Dickerson Ron Trapps Pablo Rivas Games Led NCCU In A	ebounding 2016-1712	24
Kyle Benton Patrick Cole Del'vin Dickerson Will Ransom Pablo Rivas Dajuan Graf Ron Trapps Myle Benton Patrick Cole Will Ransom Del'vin Dickerson Pablo Rivas Pablo Rivas Games Led NCCU In A	ebounding 2016-1712	24
Kyle Benton Patrick Cole Del'vin Dickerson Will Ransom Pablo Rivas Dajuan Graf Ron Trapps Double-Figure Rebour Kyle Benton Patrick Cole Will Ransom Del'vin Dickerson Ron Trapps Pablo Rivas Games Led NCCU In A	ebounding 2016-17	
Kyle Benton Patrick Cole Del'vin Dickerson Will Ransom Pablo Rivas Dajuan Graf Ron Trapps Double-Figure Reboun Kyle Benton Patrick Cole Will Ransom Del'vin Dickerson Ron Trapps Pablo Rivas Games Led NCCU In A Patrick Cole Dajuan Graf	ebounding 2016-17	
Kyle Benton Patrick Cole Del'vin Dickerson Will Ransom Pablo Rivas Dajuan Graf Ron Trapps Double-Figure Reboun Kyle Benton Patrick Cole Will Ransom Del'vin Dickerson Ron Trapps Pablo Rivas Games Led NCCU In A Patrick Cole Dajuan Graf C.J. Wiggins	ebounding 2016-17	
Kyle Benton Patrick Cole Del'vin Dickerson Will Ransom Pablo Rivas Dajuan Graf Ron Trapps Double-Figure Reboun Kyle Benton Patrick Cole Will Ransom Del'vin Dickerson Ron Trapps Pablo Rivas Games Led NCCU In A Patrick Cole Dajuan Graf	ebounding 2016-17	24144332 Career1173211 Career8318
Kyle Benton Patrick Cole Del'vin Dickerson Will Ransom Pablo Rivas Dajuan Graf Ron Trapps Double-Figure Rebour Kyle Benton Patrick Cole Will Ransom Del'vin Dickerson Ron Trapps Pablo Rivas Games Led NCCU In A Patrick Cole Dajuan Graf C. J. Wiggins Double-Figure Assists Patrick Cole	ebounding 2016-17	
Kyle Benton Patrick Cole Del'vin Dickerson Will Ransom Pablo Rivas Dajuan Graf Ron Trapps Double-Figure Rebour Kyle Benton Patrick Cole Will Ransom Del'vin Dickerson Ron Trapps Pablo Rivas Games Led NCCU In A Patrick Cole Dajuan Graf C. J. Wiggins Double-Figure Assists Patrick Cole	ebounding 2016-17	
Kyle Benton Patrick Cole Del'vin Dickerson Will Ransom Pablo Rivas Dajuan Graf Ron Trapps Double-Figure Reboun Kyle Benton Patrick Cole Will Ransom Del'vin Dickerson Ron Trapps Pablo Rivas Games Led NCCU In A Patrick Cole Dajuan Graf C. J. Wiggins Double-Figure Assists	ebounding 2016-17	
Kyle Benton Patrick Cole Del'vin Dickerson Will Ransom Pablo Rivas Dajuan Graf Ron Trapps Double-Figure Rebout Kyle Benton Patrick Cole Will Ransom Del'vin Dickerson Ron Trapps Pablo Rivas Games Led NCCU In A Patrick Cole Dajuan Graf C.J. Wiggins Double-Figure Assists Patrick Cole Dajuan Graf Games Started	ebounding 2016-17	
Kyle Benton Patrick Cole Del'vin Dickerson Will Ransom Pablo Rivas Dajuan Graf Ron Trapps Double-Figure Reboun Kyle Benton Patrick Cole Will Ransom Del'vin Dickerson Ron Trapps Pablo Rivas Games Led NCCU In A Patrick Cole Dajuan Graf C.J. Wiggins Double-Figure Assists Patrick Cole Dajuan Graf C.J. Wiggins Double-Figure Assists Patrick Cole	ebounding 2016-17	24144332 Career1173211 Career28313 Career33 Career3 Career50
Kyle Benton Patrick Cole Del'vin Dickerson Will Ransom Pablo Rivas Dajuan Graf Ron Trapps Double-Figure Reboun Kyle Benton Patrick Cole Will Ransom Del'vin Dickerson Ron Trapps Pablo Rivas Games Led NCCU In A Patrick Cole Dajuan Graf C.J. Wiggins Double-Figure Assists	ebounding 2016-17	
Kyle Benton Patrick Cole Del'vin Dickerson Will Ransom Pablo Rivas Dajuan Graf Ron Trapps Double-Figure Reboun Kyle Benton Patrick Cole Will Ransom Del'vin Dickerson Ron Trapps Pablo Rivas Games Led NCCU In A Patrick Cole Dajuan Graf C.J. Wiggins Double-Figure Assists Patrick Cole Dajuan Graf CJajuan Graf CJajuan Graf Games Started Dajuan Graf Rashaun Madison Del'vin Dickerson Del'vin Dickerson	ebounding 2016-1712	241444332 Career111 Career33211 Career3318 Career333 Career333 Career3 33 Career3 33 Career3 33 Career
Kyle Benton Patrick Cole Del'vin Dickerson Will Ransom Pablo Rivas Dajuan Graf Ron Trapps Double-Figure Rebour Kyle Benton Patrick Cole Will Ransom Del'vin Dickerson Ron Trapps Pablo Rivas Games Led NCCU In A Patrick Cole Dajuan Graf C.J. Wiggins Double-Figure Assists Patrick Cole Dajuan Graf C.J. Wiggins Double-Figure Assists Patrick Cole Dajuan Graf Games Started Dajuan Graf Rashaun Madison Del'vin Dickerson Patrick Cole	ebounding 2016-1712	
Kyle Benton Patrick Cole Del'vin Dickerson Will Ransom Pablo Rivas Dajuan Graf Ron Trapps Double-Figure Reboun Kyle Benton Patrick Cole Will Ransom Del'vin Dickerson Ron Trapps Pablo Rivas Games Led NCCU In A Patrick Cole Dajuan Graf C.J. Wiggins Double-Figure Assists Patrick Cole Dajuan Graf Games Started Dajuan Graf Rashaun Madison Del'vin Dickerson Del'vin Dickerson	ebounding 2016-17	24144332 Career111 Career283133 Career5050333717
Kyle Benton Patrick Cole Del'vin Dickerson Will Ransom Pablo Rivas Dajuan Graf Ron Trapps Double-Figure Reboun Kyle Benton Patrick Cole Will Ransom Del'vin Dickerson Ron Trapps Pablo Rivas Games Led NCCU In A Patrick Cole Dajuan Graf C.J. Wiggins Double-Figure Assists Patrick Cole Dajuan Graf Games Started Dajuan Graf Rashaun Madison Del'vin Dickerson Patrick Cole Dajuan Graf Rashaun Madison Del'vin Dickerson Patrick Cole Will Ransom Patrick Cole Dajuan Graf Rashaun Madison Del'vin Dickerson Patrick Cole Wyle Benton Will Ransom	ebounding 2016-17	24144433
Kyle Benton Patrick Cole Del'vin Dickerson Will Ransom Pablo Rivas Dajuan Graf Ron Trapps Double-Figure Reboun Kyle Benton Patrick Cole Will Ransom Del'vin Dickerson Ron Trapps Pablo Rivas Games Led NCCU In A Patrick Cole Dajuan Graf C.J. Wiggins Double-Figure Assists Patrick Cole Dajuan Graf Games Started Dajuan Graf Rashaun Madison Del'vin Dickerson Patrick Cole Dajuan Graf Games Cole Romes Started Dajuan Graf Rashaun Madison Del'vin Dickerson Patrick Cole Kyle Benton Will Ransom Ron Trapps	ebounding 2016-1712114322	241444332 Career111 Career333 Career
Kyle Benton Patrick Cole Del'vin Dickerson Will Ransom Pablo Rivas Dajuan Graf Ron Trapps Double-Figure Reboun Kyle Benton Patrick Cole Will Ransom Del'vin Dickerson Ron Trapps Pablo Rivas Games Led NCCU In A Patrick Cole Dajuan Graf C.J. Wiggins Double-Figure Assists Patrick Cole Dajuan Graf Games Started Dajuan Graf Rashaun Madison Del'vin Dickerson Patrick Cole Dajuan Graf Rashaun Madison Del'vin Dickerson Patrick Cole Will Ransom Patrick Cole Dajuan Graf Rashaun Madison Del'vin Dickerson Patrick Cole Wyle Benton Will Ransom	ebounding 2016-17	2414443

*Career includes NCCU only

INDIVIDUAL GAME-HIGHS

20+ Rebounds (complete since 1988-89)

- Carlton Bell vs. Winston-Salem State (Jan. 31, 1959)
- David Binion vs. Virginia Union (Feb. 10, 1981)
- David Covington at Wingate Univ. (Dec. 5, 2001-OT)
- Jimmy Boston vs. St. Augustine's (Jan. 17, 1998-OT)
- Jimmy Boston at Savannah State (Jan. 19, 1998)
- Robert Little vs. Virginia State (Feb. 11, 1975-30T)

- 16 Darnell Evans vs. Saint Augustine's (Jan. 21, 1982)
- 15 Micheal Glasker vs. Apprentice School (Jan. 16, 2010)
- Emanuel Chapman vs. Barber-Scotia (Nov. 26, 2011)
- Larry Crowder at Livingstone (Jan. 30, 1992) 14
- 13 Patrick Cole vs. LIU Brooklyn (Dec. 6, 2016)
- Nimrod Hilliard at ETSU (Jan. 31, 2015)
- 13 Emanuel Chapman vs. Coppin State (Jan. 26, 2013)
- Nimrod Hilliard vs. N.C. A&T (March 5, 2015)
- 12 Nimrod Hilliard vs. Johnson & Wales (Dec. 2, 2014)
- Emanuel Chapman vs. App. State (Nov. 22, 2013)
- Emanuel Chapman vs. Morris Coll. (Nov. 23, 2011) 12
- James Tucker vs. Mount Olive (Nov. 15, 2003)
- 12 Larry Crowder at Saint Paul's (Jan. 18, 1993)
- 11 Patrick Cole vs. Bethune-Cookman (Feb. 25, 2017)
- Dajuan Graf vs. Jackson State (Nov. 18, 2016) 11 11
- Emanuel Chapman vs. B-CU (Feb. 8., 2014) Emanuel Chapman vs. UMES (Jan. 30, 2012)
- Emanuel Chapman vs. SWU (Nov. 29, 2011)
- 10 Daiuan Graf at N.C. A&T (March 2, 2017)
- Patrick Cole vs. Jackson State (Nov. 18, 2016) 10
- 10 Nimrod Hilliard vs. Florida A&M (Feb. 2, 2015)
- Nimrod Hilliard at Miss. Valley State (Dec. 20, 2014)
- Kevin Crawford II vs. College of Faith (Nov. 18, 2014)

Steals

- 10 Jimmie Walker vs. District of Columbia (Jan. 25, 1993)
- Rashaun Madison vs. Montreat (Dec. 29, 2015)
- Drimir Ferguson vs. Johnson & Wales (Nov. 12, 2012)

Blocked Shots

- Adrian McKinnon vs. N.C. A&T (Jan. 18, 1989)
- Nate Maxey vs. Barber-Scotia (Dec. 17, 2014)
- Adrian McKinnon at Fayetteville State (Feb. 4, 1989) Melvin Whitaker vs. Virginia Union (Feb. 28, 2004)
- Melvin Whitaker vs. Johnson C. Smith (Feb. 21, 2004)
- Melvin Whitaker vs. Winston-Salem St. (Feb. 18, 2004)
- Melvin Whitaker at Elizabeth City St. (Feb. 10, 2004)
- Jermond Debro vs. Catawba (Dec. 29, 2001)

Field Goals

25 Rudolph "Rocky" Roberson vs. Shaw (Feb. 20, 1943)

Three-Point Field Goals

- Reggie Groves vs. Barber-Scotia (Nov. 26, 2013 / 10-13)
- LeVelle Moton at N.C. A&T (Jan. 19, 1995 / 9-14)

 Patrick Cole vs. N.C. A&T (Jan. 28, 2017 / 8-12)
- Rashaun Madison vs. Jackson State (Nov. 18, 2016 / 8-10)

- Anthony McDonald vs. JWU [Dec. 2, 2014/8-12]
 LeVelle Moton vs. Virginia Union [Feb. 18, 1995/8-10]
 Anthony McDonald at ETSU (Jan. 31, 2015/7-12)
 Anthony McDonald vs. Howard [Dec. 7, 2014/7-15]
 Jeremy Ingram at Wichita State [Dec. 22, 2013/7-13]
 Landon Clement vs. Barber-Scotia [Nov. 26, 2011/7-13]
- Shawn Ray at Johnson C. Smith (Nov. 30, 2002 / 7-13) MarQus Johnson vs. Va. State (Dec. 1, 1998 / 7-9)
- Michael Hadley at Virginia Union (Feb. 15, 1998 / 7-13)
- LeVelle Moton vs. Hampton (Nov. 27, 1994 / 7-13) Rashaun Madison at MDES (Feb. 18, 2017 / 6-12)
- Rashaun Madison at Norfolk State (Jan. 14, 2017 / 6-12)
- Rashaun Madison vs. Del. State (Jan. 10, 2017 / 6-14) Rashaun Madison at N.C. A&T (March 3, 2016 / 6-7)
- Rashaun Madison vs. MVSU (Dec. 3, 2015 / 6-9)
- Anthony McDonald vs. Coll. of Faith (Nov. 18, 2014/6-8) Bryan Ayala at Norfolk State (Jan. 7, 2008 / 6-7)

Free Throws

- Jeremy Ingram at NC State (Nov. 20, 2013/ 19-21)
- Jeremy Ingram vs. App State (Nov. 22, 2013 / 18-24)
- Jeremy Ingram vs. B-CU (Feb. 11, 2013/17-20)
- 17 John Bishop vs. Livingstone (Feb. 14, 1981/17-22)
- 16 Jeremy Ingram at Savannah State (Feb. 17, 2014/16-17)
- Willie Jennette at Shaw (Jan. 7, 1986-0T/ 16-18)
- Alfonzo Houston at NC A&T (Feb. 22, 2014/15-18) C.J. Wilkerson at NC A&T (Jan. 24, 2011/ 15-15)
- 15 Ray Willis vs. Delaware St. (Jan. 28, 2012/15-19) Landon Clement vs. SC State (Mar. 3, 2011/15-15) 15
- 15 Willie Jennette at Elizabeth City St. (Jan. 13, 1986/15-16)
- Bryan Ayala vs. Columbus State (Nov. 17, 2006/14-18)
- Larry Crowder at Virginia State (Dec. 7, 1992/14-16)

NCCU GAME-HIGH POINTS

30+Points (complete since 1988-89)

- 58 Rudolph "Rocky" Roberson vs. Shaw (Feb. 20, 1943)
- 25 FGs, 8FTs set national scoring record
- 44 Sam Jones at North Carolina A&T (1953-1954)
- 43 Willie Jennette at Gardner-Webb (Dec. 14, 1985)
- C.J. WIlkerson at North Carolina A&T (Jan. 24, 2011)
- Jeremy Ingram at Savannah State (Feb. 17, 2014)
- Jeremy Ingram at Wichita State (Dec. 22, 2013)
- Jamar Briscoe vs. Longwood (Feb. 28, 2009)
- Drew Johnson at Fayetteville State (Feb. 7, 2006)
- 36 Jeremy Ingram vs. ASU (Nov. 22, 2013)
- 35 LeVelle Moton at North Carolina A&T (Jan. 19, 1995)
- 35 John Bishop vs. Livingstone (Feb. 14, 1981)
- 34 Jamar Briscoe at Longwood (Feb. 25, 2009)
- 34 Jamar Briscoe at Duquesne (Dec. 22, 2008)
- 34 Charles Futrell at Norfolk State (Jan. 7, 2008)
- 33 Jordan Parks vs. Barber-Scotia (Dec. 17, 2014)
- 33 Landon Clement vs. SC State (Mar. 3, 2011)
- Bryan Ayala vs. Columbus State (Nov. 17, 2006)
- 33 Shawn Ray vs. Virginia Union (Feb. 15, 2003)
- 33 LeVelle Moton at Bowie State (Jan. 12, 1995)
- 33 Jimmie Walker at Winston-Salem St. (Feb. 20, 1993)
- 33 Nathaniel Lindsey vs. Barber-Scotia (Nov. 27, 1992)
- 33 Charles Murphy vs. Elizabeth City St. [Dec. 13, 1982]

32 Patrick Cole at Northern Kentucky (Nov. 26, 2016)

- Reggie Groves vs. BSC (Nov. 26, 2013)
- Jeremy Ingram vs. B-CU (Feb. 11, 2013)
- 32 Jamar Briscoe vs. Chicago State (Jan. 10, 2009)
- Jonathan Moore vs. Saint Paul's (Nov. 16, 2004)
- 32 LeVelle Moton at Johnson C. Smith (Feb. 1, 1995)
- LeVelle Moton vs. Livingstone (Jan. 25, 1995)
- John Bishop vs. UNC Wilmington (Feb. 18, 1981)
- Jamar Briscoe vs. Chowan (Jan. 17, 2009)
- 31 David Young vs. St. Augustine's (Jan. 24, 2004)
- 31 David Young at St. Augustine's (Jan. 10, 2004)
- 31 Jimmy Boston at Tuskegee Univ. (Jan. 20, 2001)
- 31 Jimmy Boston at Fayetteville State (Jan. 4, 2001)
- Brett Harper at West Florida (Dec. 4, 1999)
- LeVelle Moton vs. St. Paul's (Feb. 29, 1996)
- 31 LeVelle Moton vs. St. Augustine's (Feb. 12, 1996) 31 Jimmie Walker vs. Johnson C. Smith (Jan. 5, 1993)
- 30 Patrick Cole at Savannah State (Jan. 11, 2016)
- 30 Jordan Parks vs. College of Faith (Nov. 18, 2014)
- 30 Jeremy Ingram vs. Howard (March 12, 2014)*
- 30 Jeremy Ingram at NC A&T (Feb. 22, 2014)
- 30 Landon Clement vs. Barber-Scotia (Nov. 26, 2011)
- 30 C.J. Wilkerson vs. The App. School (Jan. 16, 2010)
- 30 Curtis Knight at Virginia Union (Jan. 27, 2005)
- Shawn Ray vs. Johnson C. Smith (Feb. 23, 2002) 30
- 30 Curtis Knight vs. Kentucky State Univ. (Nov. 24, 2001)
- Brett Harper vs. Winston-Salem St. (Feb. 22, 2000)
- Michael Hadley vs. Winston-Salem St. (Jan. 11, 1997)
- 30 LeVelle Moton vs. Virginia Union (Feb. 18, 1995) 30 LeVelle Moton vs. West Georgia (Nov. 19, 1995)
- Scott Stewart at Virginia Union (Feb. 9, 1994)
- LeVelle Moton vs. Virginia State (Dec. 6, 1993-OT)
- 30 Henry Canty vs. Clark Atlanta (Nov. 18, 1989)

^{*-}MEAC Tournament

2016-17 NCCU MEN'S BASKETBALL • PAGE 10 2016-17 RECORD: 25-8, 13-3 MEAC



Accomplishments:

2016-17: MEAC Coach of the Year 2016-17: Two All-MEAC Selections (Player of the Year) 2014-15: NABC District 15 Coach of the Year

2014-15: Finalist Hugh Durham National Coach of the Year Award (Top Mid-Major Coach)

2014-15: Finalist Ben Jobe National Coach of the Year Award (Top Minority Coach)

2014-15: MEAC Regular Season Champions (16-0) 2014-15: Five All-MEAC Selections

2014-15: Third consecutive 20-win season (25-8)

2013-14: Tied School record for single-season wins (28)

2013-14: Set MEAC Record for wins in a season (28)

2013-14: Finalist Hugh Durham National Coach of the Year Award (Top Mid-Major Coach)

2013-14: Finalist Ben Jobe National Coach of the Year Award (Top Minority Coach) 2013-14: BoxToRow.com HBCU National Coach of the

2013-14: CollegeInsider.com (MEAC Coach of the Year)

2013-14: MEAC Tournament (Most Outstanding Coach) 2013-14: MEAC Coach of the Year

2013-14: MEAC Regular Season Champions (15-1) 2013-14: Two All-MEAC Selections (Player of the Year)

2013-14: Back-to-Back 20-win seasons (25-5)

2012-13: First 20-win season since 1996-97 (22-9) 2012-13: Three All-MEAC Selections

2012-13: CollegeInsider.com MEAC Co-Coach of the Year 2012-13: Finalist Ben Jobe National Coach of the Year Award (Top Minority Coach)

2012-13: Finalist Hugh Durham National Coach of the Year Award (Top Mid-Major Coach)

2011-12: First winning season since 2004-05 (17-15) 2011-12: Two All-MEAC Selections

2010-11: NCAA Division I Independent Coach of the Year

On March 25, 2009, arguably one of the greatest players in school history was elevated from

Assistant Coach to the position of Head Coach, becoming the 17th to be named in that spot in the program's history.

Close to 25 years after the magical run of the 1989 NCAA Division II National Championship team, and just 10 days shy of the fifth anniversary of the day of his official hiring, NCCU soared to its first MEAC Tournament Championship on March 15, 2014 following its 71-62 victory over Morgan State in front of a near-capacity crowd inside the Norfolk Scope Arena. The 2013-14 Eagles tied a school record in wins (28), won the most games in a season for any squad in MEAC history, and was the lowest seed for any league champion in the NCAA Tournament as the maroon and gray earned a 14seed in the East Region. Moton's squad finished 15-1 in conference play earning the school's first Division I regular season title and won 20 straight contests, which set a new NCAA Division I level

The following year, his sixth season as head coach at NCCU, Moton guided the 2014-15 Eagles to a 25-8 overall record, including a 19-3 mark during the final three-and-a-half months, as well as the school's first appearance in the National Invitation Tournament. The 2014-15 squad made history by becoming the first men's basketball team in school history to post an unbeaten regularseason conference record at 16-0 to repeat as MEAC regular-season champions. The Eagles were among the top five defenses in Division I, ranking second in field goal percentage defense (behind Kentucky), fourth in three-point field goal percentage defense and fifth in scoring defense. NCCU completed the campaign by extending the second-longest home win streak in Division I at 35 victories in-a-row (behind Arizona).

Moton joined hall of fame coach John McLendon and national championship coach Michael Bernard as the only coaches in NCCU men's basketball history to lead the Eagles to three straight 20-win seasons. As a credit to the program's recent success, NCCU boasts the best regular-season conference record during the last three seasons at 46-2, a winning percentage of .958.

With the rings of a champion came the accolades as Moton earned MEAC Coach of the Year honors, MEAC Tournament's Most Outstanding Coach award, and was named the BoxtoRow.com HBCU National Coach of the Year, while earning finalist spots in the Hugh Durham National Coach of the Year Award (Top-Mid-Major Coach), and the Top Minority Coach honor, the Ben Jobe National Coach of the Year Award.

The maroon and gray's second season in the MEAC, Moton's fourth, was the coming out party for the program. For the first time at the NCAA Division I level, the Eagles won 20 games finishing the year 22-9, and went 15-1 in conference play to earn the No. 2 seed in the conference tournament. Moton earned national praise by being named a finalist for the Ben Jobe National Coach of the Year Award, and the Hugh Durham National Coach of the Year of Award, along with Co-Coach of the Year in the MEAC by CollegeInsider.com.

In his third season in charge of NCCU, Moton took his team to a place not since seen since the 2004-05 season when the Eagles finished with a winning record (17-15) and were seeded fifth in their first MEAC Tournament at the Division I level.

His second year at the helm his squad showed the Eagle Nation how bright the future was as his squad racked up 15 wins and recorded the first non-losing season in nearly six years. He earned NCAA Division I Independent Coach of the Year honors.

He initially returned to his alma mater as assistant men's basketball coach in July 2007.

The Hall-of-Famer joined the NCCU staff after serving as head boys basketball coach at Sanderson High School in his hometown of Raleigh, N.C. During his three-year tenure (2004-07) at Sanderson, Moton led the Spartans to an overall record of 59-25, while winning back-to-back Cap-7 tournament championships in 2006 and 2007.

A 1996 graduate of NCCU with a bachelor's degree in recreation administration, Moton became the school's third all-time leading scorer with 1,714 points during his historic hardwood career as an Eagle from 1992-96, earning the nickname "Poetry `n Moton."

During his junior and senior seasons, Moton was voted All-CIAA First Team, NCAA Division II

LEVELLE MOTON **HEAD COACH + 8TH SEASON**

South Atlantic All-Region First Team and NCAA Division II All-America Honorable Mention. He was named the 1996 CIAA (Central Intercollegiate Athletic Association) Men's Basketball Player of the Year and was inducted into the NCCU Athletic Hall of Fame in 2004.

Among NCCU's all-time career leaders, Moton ranks first in 3-point field goals made (213 of 529), third in scoring (1,714 points), fourth in free throws made (363 of 467), fifth in assists (278), eighth in field goals made (569 of 1,159), 10th in scoring average (16.6 points per game), and 11th in steals (110)

As a junior (1994-95), he topped the CIAA and was No. 16 in NCAA Division II in scoring with an average of 23.5 points per game. His 87 made three-point field goals that year remains the school's single-season record

As a senior (1995-96), he placed second in the CIAA with 21.3 points per game and ranked among the conference's top 10 statistical leaders in assists, free throw percentage and 3-point field goal percentage.

Moton played on three CIAA Southern Division Championship teams and made two trips to the NCAA playoffs, including an NCAA Division II South Atlantic Regional Championship title in 1993.

After NCCU, Moton played four years of professional basketball in Indonesia (1996-97) and Israel (1998-99). Throughout his professional playing career, Moton averaged 25.0 points per contest, and dished out a little more than five assists per game as a pro-

He was head coach at West Millbrook Middle School for three seasons (2001-04) before taking over the Sanderson boys basketball program in 2004.

Moton is a 1992 graduate of Enloe High School in Raleigh, N.C., where he was named Cap5 Player of the Year as a senior.

In December of 2013, Moton received his Master's degree in Special Education with a focus on Learning Disabilities

He and his wife. Bridget, married on June 28, 2008. They have two children Brooke and

RECORDS UNDER MOTON

Overall	152-102
At home	81-20
On the road	55-72
Neutral site	16-10
In overtime	7-3
Controlling opening tip	82-40
Scoring first	80-32
Leading at half	123-18
Tied at half	
Trailing at half	
NCCU shoots 50% or better	
NCCU shoots less than 50%	
NCCU shoots better than opponent	
Opponent shoots 50% or better	
Opponent shoots less than 50%	
NCCU out-rebounds opponent	
Opponent out-rebounds NCCU	
NCCU shoots 70% or better FT	
NCCU has more FT attempts	
Opponent has more FT attempts	
NCCU shoots 40% or better 3FG	
NCCU has more turnovers	
NCCU has fewer turnovers	
NCCU scores less than 50 pts	
NCCU scores 50-59 pts	
NCCU scores 60-69 pts	
NCCU scores 70-79 pts	
NCCU scores 80-plus pts	
Opponent scores less than 50 pts	
Opponent scores 50-59 pts	
Opponent scores 60-69 pts	
Opponent scores 70-79 pts	
Opponent scores 80-plus	3-22

2016-17 NCCU MEN'S BASKETBALL • PAGE 11 2016-17 RECORD: 25-8, 13-3 MEAC

LEVELLE MOTON: THE PLAYER

CAREER HIGHLIGHTS

- Played on three CIAA Southern Division Championships Teams
- Career Record as a player (80-28)
- NCCU's No.3 All-Time Leading Scorer with 1,714 career points
- Ranked in the Top 10 in school history in scoring average (10th- 16.6 ppg), assists (7th- 278), Field Goals (8th- 569), 3-PT Field Goals (1st- 213), 3-PT FG% (2nd- 40.3%) Free Throw % (1st- 77.7%), and Free Throws (4th, 363)


1995-96 HIGHLIGHTS

- CIAA Player of the Year
- NCAA Division II All-America Honorable Mention
- NCAA Division II South-Atlantic All-Region First Team
- CIAA All-Tournament Team
- Preseason All-American Honorable Mention Street & Smith's College Basketball
- No. 2 scorer in the CIAA, averaging 21.3 ppg, also ranked in conference's top 10 in assists, FT %, and 3-Pt FG %
- Team CIAA Southern Division Champions, advanced to the NCAA South Atlantic Regional Tournament, finished 20-7 overall

1994-95 HIGHLIGHTS

- NCAA Division II All-America Honorable Mention
- NCAA Division II South-Atlantic All-Region First Team
- CIAA All-Tournament Team
- Division II College Sports All-Star
- No. 1 scorer in the CIAA and No. 16 in NCAA Division II with 23.5 ppg,





		TOTAL 3-POINT G-GS FG-FGA Pct. FG-FGA Pct.						REB	OUNI)S					
Year	G-GS	FG-FGA	Pct.	FG-FGA	Pct.	FT-FTA	Pct.	Off	Def	Total	Ast	Blk	Stls	Pts	Avg
92-93	27-0	39-84	.464	8-30	.267	27-39	.692	18	11	29	19	1	15	113	4.2
93-94	23-19	144-265	.543	42-110	.382	86-108	.796	26	34	60	74	7	31	416	18.1
94-95	26-26	195-390	.500	87-196	.444	134-167	.802	27	51	78	92	7	31	611	23.5
<u>95-96</u>	27-27	191-420	.455	76-193	.394	116-153	.758	40	72	112	93	16	33	574	21.3
Total	103-72	569-1159	.491	213-529	.403	363-467	.777	111	168	279	278	31	110	1714	16.6

2016-17 NCCU MEN'S BASKETBALL • PAGE 12 2016-17 RECORD: 25-8, 13-3 MEAC

2016-17 OVERALL STATS

RECORD:	OVERALL	HOME	AWAY	NEUTRAL
ALL GAMES	25-8	11-2	11-6	3-0
CONFERENCE	13-3	6-2	7-1	0-0
NON-CONFERENCE	12-5	5-0	4-5	3-0

					Total		3-Poir	nt	F-Thro	w		Rebou	ınds									
##	Player	gp-gs	min	avg	fg-fga	fg%	3fg-fga	3fg%	ft-fta	ft%	off	def	tot	avg	pf	dq	а	to	blk	stl	pts	avg
11	COLE, Patrick	32-31	1126	35.2	198-514	.385	66-189	.349	161-214	.752	39	186	225	7.0	79	0	181	121	8	30	623	19.5
10	GRAF, Dajuan	33-33	1168	35.4	170-346	.491	29-74	.392	103-132	.780	21	95	116	3.5	64	2	173	91	1	38	472	14.3
03	MADISON, Rashaun	33-33	976	29.6	109-298	.366	89-264	.337	15-28	.536	9	65	74	2.2	67	0	25	26	0	39	322	9.8
25	BENTON, Kyle	23-17	678	29.5	85-134	.634	0-0	.000	40-82	.488	82	107	189	8.2	55	1	11	22	30	19	210	9.1
05	DICKERSON, Del'vin	33-33	669	20.3	103-192	.536	14-49	.286	53-86	.616	47	110	157	4.8	77	2	15	31	17	21	273	8.3
13	RIVAS, Pablo	33-0	600	18.2	94-143	.657	11-25	.440	27-39	.692	47	98	145	4.4	79	1	8	23	24	12	226	6.8
33	TRAPPS, Ron	33-2	547	16.6	60-172	.349	36-114	.316	18-24	.750	20	63	83	2.5	39	0	22	21	2	17	174	5.3
42	RANSOM, Will	31-15	541	17.5	43-74	.581	0-0	.000	8-20	.400	60	78	138	4.5	75	4	3	27	30	14	94	3.0
01	WIGGINS, C.J.	23-0	153	6.7	13-39	.333	2-9	.222	17-23	.739	4	9	13	0.6	12	0	22	13	0	5	45	2.0
21	McALLISTER, Marius	8-0	42	5.3	4-6	.667	0-1	.000	2-3	.667	4	4	8	1.0	5	0	2	4	0	1	10	1.3
34	WOLFE, Michael	17-1	60	3.5	6-13	.462	2-8	.250	5-8	.625	2	8	10	0.6	12	0	0	2	1	1	19	1.1
00	HARNEY, Raekwon	4-0	18	4.5	1-6	.167	1-2	.500	0-2	.000	0	0	0	0.0	4	0	3	1	0	1	3	0.8
55	GUERRA, John	11-0	22	2.0	0-1	.000	0-0	.000	8-10	.800	4	2	6	0.5	4	0	1	1	0	1	8	0.7
	Team										49	68	117		1			14				
	Total	33	6600		886-1938	.457	250-735	.340	457-671	.681	388	893	1281	38.8	573	10	466	397	113	199	2479	75.1
	Opponents	33	6600		766-1959	.391	205-708	.290	355-554	.641	410	776	1186	35.9	595	-	345	456	91	151	2092	63.4

TEAM STATISTICS	NCCUM	<u>OPP</u>	Date	Opponent		Score	Att.
SCORING	2479	2092	11/12/16	at Marshall	L	69-81	5375
Points per game	75.1	63.4	11/14/16	at Ohio State	L	63-69	9787
Scoring margin	+11.7	-	11/16/16	at Western Carolina	W	67-59	1495
FIELD GOALS-ATT	886-1938	766-1959	11/18/16	JACKSON STATE	W	84-75	1979
Field goal pct	.457	.391	11/26/16	at Northern Kentucky	W	82-74	2141
3 POINT FG-ATT	250-735	205-708	11-28-16	at Mizzou	W	62-52	4123
3-point FG pct	.340	.290	12/01/16	SOUTHERN WESLEYAN	W	92-55	1278
3-pt FG made per game	7.6	6.2	12/03/16	at East Carolina	L	56-69	4638
FREE THROWS-ATT	457-671	355-554	12/06/16	LIU BROOKLYN	W	79-56	772
Free throw pct	.681	.641	12/10/16	at Coastal Carolina	L	67-70	1907
F-Throws made per game	13.8	10.8	12/13/16	at LSU	L	66-70	6415
REBOUNDS	1281	1186	12/17/16	at McNeese	W	74-66	597
Rebounds per game	38.8	35.9	12/28/16	TRUETT MCCONNELL	W	88-54	674
Rebounding margin	+2.9	-	12/30/16	MONTREAT	W	101-66	773
ASSISTS	466	345	* 01/10/17	DELAWARE STATE	L	68-69	859
Assists per game	14.1	10.5	* 01/11/17	MD. EASTERN SHORE	W	69-52	1052
TURNOVERS	397	456	* 01/14/17	at Norfolk State	W	72-57	2064
Turnovers per game	12.0	13.8	* 01/16/17	at Hampton	W	64-51	4545
Turnover margin	+1.8	-	* 01/23/17	HOWARD	W	74-39	1661
Assist/turnover ratio	1.2	0.8	* 01/28/17	NORTH CAROLINA A&T	W	82-59	3210
STEALS	199	151	* 01/30/17	at Delaware State	W	82-74	943
Steals per game	6.0	4.6	* 2/4/2017	at MORGAN STATE	W	68-62	1103
BLOCKS	113	91	* 02/06/17	at Coppin State	W	86-77	788
Blocks per game	3.4	2.8	* 02/11/17	SOUTH CAROLINA ST.	W	85-62	1639
ATTENDANCE	18781	57334	* 02/13/17	FLORIDA A&M	W	78-73	986
Home games-Avg/Game	13-1445	17-3373	* 02/18/17	at Md. Eastern Shore	W	82-69	4837
Neutral site-Avg/Game	-	3-0	* 02/20/17	at Howard	W	66-59	876
			* 02/25/17	BETHUNE-COOKMAN	W	78-63	1622
Score by Periods 1st			* 02/27/17	SAVANNAH STATE	L	73-74	2276
N.C. Central 1197			* 3/2/17	at North Carolina A&T	L	63-68	5700
Opponents 965	1127 2092		3/8/17	vs Bethune-Cookman	W	95-60	0
			3/10/17	vs Md. Eastern Shore	W	77-49	0
			3/11/17	vs Norfolk State	W	67-59	0

^{* -} Conference game

2016-17 NCCU MEN'S BASKETBALL • PAGE 13 2016-17 RECORD: 25-8, 13-3 MEAC

2016-17 TEAM GAME-BY-GAME STATS

				Total		3-Pointers Free throws		ows												
Opponent	Date	Score		fg-fga	pct	3fg-fga	pct	ft-fta	pct	off	def	tot	avg	pf	a	t/o	blk	stl	pts	avg
at Marshall	11/12/16	69-81	L	27-66	.409	7-26	.269	8-17	.471	14	26	40	40.0	24	10	13	2	2	69	69.0
at Ohio State	11/14/16	63-69	L	25-51	.490	6-19	.316	7-9	.778	5	27	32	36.0	27	10	20	3	4	63	66.0
at Western Carolina	11/16/16	67-59	W	23-48	.479	5-21	.238	16-24	.667	5	27	32	34.7	19	11	14	3	7	67	66.3
JACKSON STATE	11/18/16	84-75	W	28-47	.596	10-18	.556	18-27	.667	4	26	30	33.5	18	23	12	3	3	84	70.8
at Northern Kentucky	11/26/16	82-74	W	33-65	.508	6-15	.400	10-12	.833	6	34	40	34.8	20	12	7	2	3	82	73.0
at Mizzou	11-28-16	62-52	W	19-52	.365	6-22	.273	18-23	.783	10	36	46	36.7	20	11	13	8	1	62	71.2
SOUTHERN WESLEYAN	12/01/16	92-55	W	34-68	.500	12-25	.480	12-17	.706	13	26	39	37.0	21	23	8	5	7	92	74.1
at East Carolina	12/03/16	56-69	L	21-53	.396	8-27	.296	6-11	.545	7	22	29	36.0	17	11	17	2	11	56	71.9
LIU BROOKLYN	12/06/16	79-56	W	32-57	.561	6-17	.353	9-12	.750	8	23	31	35.4	20	20	15	4	7	79	72.7
at Coastal Carolina	12/10/16	67-70	L	21-62	.339	12-38	.316	13-16	.813	12	19	31	35.0	16	9	9	1	6	67	72.1
at LSU	12/13/16	66-70	L	27-58	.466	7-22	.318	5-11	.455	13	23	36	35.1	17	13	19	6	5	66	71.5
at McNeese	12/17/16	74-66	W	26-66	.394	3-14	.214	19-22	.864	14	27	41	35.6	26	11	15	1	10	74	71.8
TRUETT MCCONNELL	12/28/16	88-54	W	33-68	.485	10-25	.400	12-23	.522	18	35	53	36.9	17	18	13	6	5	88	73.0
MONTREAT	12/30/16	101-66	W	37-79	.468	9-27	.333	18-32	.563	26	30	56	38.3	20	16	9	4	11	101	75.0
DELAWARE STATE	01/10/17	68-69	L	23-60	.383	9-23	.391	13-20	.650	13	28	41	38.5	16	15	17	2	8	68	74.5
MD. EASTERN SHORE	01/11/17	69-52	W	23-56	.411	3-24	.125	20-24	.833	12	25	37	38.4	16	12	12	4	13	69	74.2
at Norfolk State	01/14/17	72-57	W	26-54	.481	11-25	.440	9-21	.429	8	24	32	38.0	15	14	9	4	8	72	74.1
at Hampton	01/16/17	64-51	W	25-55	.455	3-12	.250	11-17	.647	10	26	36	37.9	19	7	11	3	1	64	73.5
HOWARD	01/23/17	74-39	W	26-53	.491	8-19	.421	14-19	.737	12	26	38	37.9	18	11	10	2	5	74	73.5
NORTH CAROLINA A&T	01/28/17	82-59	W	28-60	.467	16-33	.485	10-17	.588	9	26	35	37.8	17	21	11	3	8	82	73.9
at Delaware State	01/30/17	82-74	W	26-55	.473	8-20	.400	22-29	.759	6	28	34	37.6	17	12	9	2	6	82	74.3
at MORGAN STATE	2/4/2017	68-62	W	24-50	.480	6-18	.333	14-18	.778	10	28	38	37.6	14	15	9	3	4	68	74.0
at Coppin State	02/06/17	86-77	W	28-50	.560	9-18	.500	21-29	.724	8	27	35	37.5	18	14	16	2	6	86	74.6
SOUTH CAROLINA ST.	02/11/17	85-62	W	30-57	.526	7-21	.333	18-20	.900	12	25	37	37.5	14	14	11	4	3	85	75.0
FLORIDA A&M	02/13/17	78-73	W	26-60	.433	8-26	.308	18-25	.720	12	32	44	37.7	18	13	13	5	8	78	75.1
at Md. Eastern Shore	02/18/17	82-69	W	27-49	.551	10-24	.417	18-26	.692	10	27	37	37.7	17	15	16	4	5	82	75.4
at Howard	02/20/17	66-59	W	25-64	.391	8-24	.333	8-17	.471	18	28	46	38.0	14	12	9	1	4	66	75.0
BETHUNE-COOKMAN	02/25/17	78-63	W	29-62	.468	8-24	.333	12-17	.706	17	27	44	38.2	11	20	18	5	7	78	75.1
SAVANNAH STATE	02/27/17	73-74	L	30-71	.423	4-31	.129	9-16	.563	22	23	45	38.4	13	14	14	7	6	73	75.1
at North Carolina A&T	3/2/17	63-68	L	20-60	.333	7-27	.259	16-24	.667	16	24	40	38.5	16	15	3	4	3	63	74.7
vs Bethune-Cookman	3/8/17	95-60	W	34-63	.540	8-18	.444	19-25	.760	14	27	41	38.6	16	20	8	3	6	95	75.3
vs Md. Eastern Shore	3/10/17	77-49	W	28-63	.444	5-17	.294	16-24	.667	14	34	48	38.9	15	14	7	2	9	77	75.4
vs Norfolk State	3/11/17	67-59	W	22-56	.393	5-15	.333	18-27	.667	10	27	37	38.8	7	10	10	3	7	67	75.1
N.C. Central		2479		886-1938	.457	250-735	.340	457-671	.681	388	893	1281	38.8	573	466	397	113	199	2479	75.1
Opponents		2092		766-1959	.391	205-708	.290	355-554	.641	410	776	1186	35.9	595	345	456	91	151	2092	63.4

Games played: 33 Points/game: 75.1 FG Pct: 45.7 3FG Pct: 34.0 FT Pct: 68.1 Rebounds/game: 38.8 Assists/game: 14.1 Turnovers/game: 12.0 Assist/turnover ratio: 1.2 Steals/game: 6.0 Blocks/game: 3.4

2016-17 NCCU MEN'S BASKETBALL • PAGE 14

2016-17 POINTS -

				00	01	03	05	10	11	13
Opponent	Date	Score		HARNEY,RAE	WIGGINS,CJ	MADISON,RA	DICKERSON,	GRAF,DAJUA	COLE,PATRI	RIVAS,PABL
at Marshall	11/12/16	69-81	L	DNP	0-0-0	6-0-0	11-5-2	19-1-6	18-8-0	0-0-0
at Ohio State	11/14/16	63-69	L	DNP	0-0-0	3-2-0	7-6-0	10-1-3	26-6-6	0-0-0
at Western Carolina JACKSON STATE	11/16/16	67-59	W	DNP DNP	0-0-1 5-0-1	4-2-0	2-2-0	12-3-4	20-4-3 14-12-10	18-9-1
at Northern Kentucky	11/18/16 11/26/16	84-75 82-74	W	DNP	2-0-1	24-5-0 3-0-0	0-1-0 2-7-0	15-3-11 16-1-3	32-10-8	15-4-0 11-7-0
at Mizzou	11-28-16	62-52	W	DNP	0-1-1	8-2-0	5-4-0	12-6-3	17-12-7	16-6-0
SOUTHERN WESLEYAN	12/01/16	92-55	W	0-0-2	6-2-7	14-2-1	5-5-0	1-2-3	21-6-6	19-5-1
at East Carolina	12/03/16	56-69	L	DNP	0-0-1	11-1-0	4-2-0	11-3-4	16-6-5	7-5-0
LIU BROOKLYN	12/06/16	79-56	W	0-0-0	0-1-3	9-3-0	23-5-0	14-2-3	18-5-13	9-7-0
at Coastal Carolina	12/10/16	67-70	L	DNP	0-0-0	18-3-0	2-5-0	11-2-2	28-7-5	4-2-0
at LSU at McNeese	12/13/16 12/17/16	66-70 74-66	L W	DNP DNP	DNP 6-2-0	6-0-0 5-3-2	9-1-0 9-10-1	18-4-3 12-1-6	19-10-9 21-5-2	4-3-0 4-4-0
TRUETT MCCONNELL	12/17/16	88-54	W	0-0-0	3-3-3	19-2-2	4-6-1	26-3-7	DNP	7-10-0
MONTREAT	12/30/16	101-66		3-0-1	12-1-0	16-4-2	4-4-0	22-7-5	1-4-3	6-6-1
DELAWARE STATE	01/10/17	68-69	L	DNP	DNP	22-2-1	0-0-0	12-4-8	16-5-6	2-5-0
MD. EASTERN SHORE	01/11/17	69-52	W	DNP	DNP	5-2-1	11-2-0	25-9-4	14-8-6	5-5-1
at Norfolk State	01/14/17	72-57	W	DNP	3-0-0	18-4-1	0-0-2	14-3-3	19-5-6	7-5-1
at Hampton HOWARD	01/16/17	64-51	W	DNP	0-0-0	8-2-1	5-6-0	17-8-3	13-5-3	6-7-0
NORTH CAROLINA A&T	01/23/17 01/28/17	74-39 82-59	W	DNP DNP	0-1-1 0-0-1	0-1-0 12-0-0	17-2-1 8-6-0	15-3-4 11-2-10	24-7-5 27-6-7	0-3-0 12-7-1
at Delaware State	01/26/17	82-74	W	DNP	2-0-0	12-0-0	7-2-1	12-5-6	28-3-1	4-4-0
at MORGAN STATE	2/4/2017	68-62	W	DNP	DNP	6-2-1	11-7-1	5-3-6	17-7-7	4-0-0
at Coppin State	02/06/17	86-77	W	DNP	DNP	0-2-1	5-7-1	25-6-6	27-8-6	2-0-0
SOUTH CAROLINA ST.	02/11/17	85-62	W	DNP	2-0-0	3-3-1	20-8-1	11-2-4	27-6-8	5-7-0
FLORIDA A&M	02/13/17	78-73	W	DNP	0-0-1	8-1-1	15-6-0	16-4-4	22-6-7	0-2-0
at Md. Eastern Shore	02/18/17	82-69	W	DNP	DNP	18-2-1	15-4-0	15-5-6	17-10-6	5-4-0
at Howard BETHUNE-COOKMAN	02/20/17 02/25/17	66-59 78-63	W	DNP DNP	DNP 0-0-0	11-2-2 17-2-1	10-7-0 20-11-0	17-7-8 14-2-6	17-11-1 13-5-11	6-2-0 8-2-0
SAVANNAH STATE	02/23/17	73-74	L	DNP	DNP	5-1-2	4-4-0	6-4-5	21-6-5	12-4-1
at North Carolina A&T	3/2/17	63-68	Ĺ	DNP	DNP	3-4-1	7-1-2	9-3-10	14-6-2	11-8-0
vs Bethune-Cookman	3/8/17	95-60	W	DNP	4-2-0	15-2-0	13-6-1	18-2-9	17-11-8	2-1-0
vs Md. Eastern Shore	3/10/17	77-49	W	DNP	0-0-1	3-4-1	11-8-0	14-2-4	21-7-6	10-6-0
vs Norfolk State	3/11/17	67-59	W	DNP	DNP	12-4-0	7-7-1	17-3-4	18-8-3	5-5-1
				04	25	00	0.4	40	re-	
0	Data	C		21	25 DENTON KW	33	34	42	55 CUEDDA 1011	
Opponent	Date	Score		MCALLISTER	BENTON,KYL	TRAPPS,RON	WOLFE,MICH	RANSOM,WIL	GUERRA,JOH	
at Marshall	11/12/16	69-81	L	MCALLISTER DNP	BENTON,KYL 4-8-1	TRAPPS,RON 11-10-1	WOLFE,MICH 0-0-0	RANSOM,WIL 0-4-0	GUERRA,JOH DNP	
at Marshall at Ohio State	11/12/16 11/14/16	69-81 63-69	L L	MCALLISTER DNP DNP	BENTON,KYL 4-8-1 5-7-1	TRAPPS,RON 11-10-1 12-7-0	0-0-0 0-0-0	0-4-0 0-2-0	GUERRA,JOH DNP DNP	
at Marshall at Ohio State at Western Carolina	11/12/16 11/14/16 11/16/16	69-81 63-69 67-59	L L W	DNP DNP DNP DNP	4-8-1 5-7-1 11-8-2	11-10-1 12-7-0 0-2-0	0-0-0 0-0-0 DNP	0-4-0 0-2-0 0-0-0	DNP DNP DNP DNP	
at Marshall at Ohio State	11/12/16 11/14/16 11/16/16 11/18/16 11/26/16	69-81 63-69 67-59 84-75 82-74	L L	MCALLISTER DNP DNP	4-8-1 5-7-1 11-8-2 DNP DNP	TRAPPS,RON 11-10-1 12-7-0 0-2-0 0-1-0 8-8-0	0-0-0 0-0-0	0-4-0 0-2-0 0-0-0 11-3-1 8-3-0	DNP DNP DNP DNP 0-0-0 DNP	
at Marshall at Ohio State at Western Carolina JACKSON STATE at Northern Kentucky at Mizzou	11/12/16 11/14/16 11/16/16 11/18/16 11/26/16 11-28-16	69-81 63-69 67-59 84-75 82-74 62-52	L W W W	MCALLISTER DNP DNP DNP DNP DNP DNP DNP DN	4-8-1 5-7-1 11-8-2 DNP DNP DNP	TRAPPS,RON 11-10-1 12-7-0 0-2-0 0-1-0 8-8-0 3-0-0	0-0-0 0-0-0 DNP 0-0-0 DNP 1-1-0	RANSOM,WIL 0-4-0 0-2-0 0-0-0 11-3-1 8-3-0 0-10-0	GUERRA,JOH DNP DNP DNP 0-0-0 DNP DNP	
at Marshall at Ohio State at Western Carolina JACKSON STATE at Northern Kentucky at Mizzou SOUTHERN WESLEYAN	11/12/16 11/14/16 11/16/16 11/18/16 11/26/16 11-28-16 12/01/16	69-81 63-69 67-59 84-75 82-74 62-52 92-55	L W W W W	MCALLISTER DNP DNP DNP DNP DNP DNP DNP DN	4-8-1 5-7-1 11-8-2 DNP DNP DNP DNP	TRAPPS,RON 11-10-1 12-7-0 0-2-0 0-1-0 8-8-0 3-0-0 11-2-3	0-0-0 0-0-0 DNP 0-0-0 DNP 1-1-0 9-3-0	RANSOM,WIL 0-4-0 0-2-0 0-0-0 11-3-1 8-3-0 0-10-0 6-12-0	GUERRA, JOH DNP DNP DNP 0-0-0 DNP DNP DNP 0-0-0	
at Marshall at Ohio State at Western Carolina JACKSON STATE at Northern Kentucky at Mizzou SOUTHERN WESLEYAN at East Carolina	11/12/16 11/14/16 11/16/16 11/18/16 11/26/16 11-28-16 12/01/16 12/03/16	69-81 63-69 67-59 84-75 82-74 62-52 92-55 56-69	L W W W W W	MCALLISTER DNP DNP DNP DNP DNP DNP DNP DN	4-8-1 5-7-1 11-8-2 DNP DNP DNP DNP DNP DNP	TRAPPS,RON 11-10-1 12-7-0 0-2-0 0-1-0 8-8-0 3-0-0 11-2-3 3-0-0	0-0-0 0-0-0 DNP 0-0-0 DNP 1-1-0 9-3-0 2-1-0	RANSOM,WIL 0-4-0 0-2-0 0-0-0 11-3-1 8-3-0 0-10-0 6-12-0 2-8-1	GUERRA, JOH DNP DNP DNP 0-0-0 DNP DNP O-0-0 DNP DNP DNP	
at Marshall at Ohio State at Western Carolina JACKSON STATE at Northern Kentucky at Mizzou SOUTHERN WESLEYAN at East Carolina LIU BROOKLYN	11/12/16 11/14/16 11/16/16 11/18/16 11/26/16 11-28-16 12/01/16 12/03/16 12/06/16	69-81 63-69 67-59 84-75 82-74 62-52 92-55 56-69 79-56	L W W W W L	MCALLISTER DNP DNP DNP DNP DNP DNP DNP DN	4-8-1 5-7-1 11-8-2 DNP DNP DNP DNP DNP DNP DNP	TRAPPS,RON 11-10-1 12-7-0 0-2-0 0-1-0 8-8-0 3-0-0 11-2-3 3-0-0 2-3-1	WOLFE,MICH 0-0-0 0-0-0 DNP 0-0-0 DNP 1-1-0 9-3-0 2-1-0 0-0-0	RANSOM,WIL 0-4-0 0-2-0 0-0-0 11-3-1 8-3-0 0-10-0 6-12-0 2-8-1 2-2-0	GUERRA, JOH DNP DNP 0-0-0 DNP DNP O-0-0 DNP 0-0-0 DNP 2-1-0	
at Marshall at Ohio State at Western Carolina JACKSON STATE at Northern Kentucky at Mizzou SOUTHERN WESLEYAN at East Carolina LIU BROOKLYN at Coastal Carolina	11/12/16 11/14/16 11/16/16 11/18/16 11/26/16 11-28-16 12/01/16 12/03/16 12/06/16 12/10/16	69-81 63-69 67-59 84-75 82-74 62-52 92-55 56-69 79-56 67-70	L W W W W W	MCALLISTER DNP DNP DNP DNP DNP DNP DNP DN	4-8-1 5-7-1 11-8-2 DNP DNP DNP DNP DNP DNP DNP DNP DNP DNP	TRAPPS,RON 11-10-1 12-7-0 0-2-0 0-1-0 8-8-0 3-0-0 11-2-3 3-0-0 2-3-1 4-1-2	0-0-0 0-0-0 DNP 0-0-0 DNP 1-1-0 9-3-0 2-1-0 0-0-0 DNP	RANSOM,WIL 0-4-0 0-2-0 0-0-0 11-3-1 8-3-0 0-10-0 6-12-0 2-8-1 2-2-0 0-7-0	GUERRA, JOH DNP DNP DNP 0-0-0 DNP DNP 0-0-0 DNP 2-1-0 DNP	
at Marshall at Ohio State at Western Carolina JACKSON STATE at Northern Kentucky at Mizzou SOUTHERN WESLEYAN at East Carolina LIU BROOKLYN at Coastal Carolina at LSU at McNeese	11/12/16 11/14/16 11/16/16 11/18/16 11/26/16 11-28-16 12/01/16 12/03/16 12/06/16 12/10/16 12/13/16 12/17/16	69-81 63-69 67-59 84-75 82-74 62-52 92-55 56-69 79-56 67-70 66-70 74-66	L L W W W W L W	MCALLISTER DNP DNP DNP DNP DNP DNP DNP DN	4-8-1 5-7-1 11-8-2 DNP DNP DNP DNP DNP DNP DNP DNP DNP DNP	TRAPPS,RON 11-10-1 12-7-0 0-2-0 0-1-0 8-8-0 3-0-0 11-2-3 3-0-0 2-3-1 4-1-2 0-3-1 7-3-0	WOLFE,MICH 0-0-0 0-0-0 DNP 0-0-0 DNP 1-1-0 9-3-0 2-1-0 0-0-0 DNP 0-1-0 2-0-0	RANSOM,WIL 0-4-0 0-2-0 0-0-0 11-3-1 8-3-0 0-10-0 6-12-0 2-8-1 2-2-0 0-7-0 10-8-0 6-6-0	GUERRA, JOH DNP DNP DNP 0-0-0 DNP DNP 0-0-0 DNP 2-1-0 DNP DNP DNP DNP	
at Marshall at Ohio State at Western Carolina JACKSON STATE at Northern Kentucky at Mizzou SOUTHERN WESLEYAN at East Carolina LIU BROOKLYN at Coastal Carolina at LSU at McNeese TRUETT MCCONNELL	11/12/16 11/14/16 11/16/16 11/18/16 11/26/16 11-28-16 12/01/16 12/03/16 12/06/16 12/10/16 12/13/16 12/17/16 12/28/16	69-81 63-69 67-59 84-75 82-74 62-52 92-55 56-69 79-56 67-70 66-70 74-66 88-54	L W W W W L W L L	DNP	4-8-1 5-7-1 11-8-2 DNP DNP DNP DNP DNP DNP DNP DNP DNP DNP	TRAPPS,RON 11-10-1 12-7-0 0-2-0 0-1-0 8-8-0 3-0-0 11-2-3 3-0-0 2-3-1 4-1-2 0-3-1 7-3-0 16-7-3	WOLFE,MICH 0-0-0 0-0-0 DNP 0-0-0 DNP 1-1-0 9-3-0 2-1-0 0-0-0 DNP 0-1-0 2-0-0	RANSOM,WIL 0-4-0 0-2-0 0-0-0 11-3-1 8-3-0 0-10-0 6-12-0 2-8-1 2-2-0 0-7-0 10-8-0 6-6-0 7-14-0	GUERRA, JOH DNP DNP DNP 0-0-0 DNP DNP 0-0-0 DNP 2-1-0 DNP DNP DNP DNP DNP DNP DNP DN	
at Marshall at Ohio State at Western Carolina JACKSON STATE at Northern Kentucky at Mizzou SOUTHERN WESLEYAN at East Carolina LIU BROOKLYN at Coastal Carolina at LSU at McNeese TRUETT MCCONNELL MONTREAT	11/12/16 11/14/16 11/16/16 11/18/16 11/26/16 11-28-16 12/01/16 12/03/16 12/06/16 12/10/16 12/13/16 12/17/16 12/28/16 12/30/16	69-81 63-69 67-59 84-75 82-74 62-52 92-55 56-69 79-56 67-70 66-70 74-66 88-54 101-66	L W W W W L W L L W	MCALLISTER DNP DNP DNP DNP DNP DNP DNP DN	4-8-1 5-7-1 11-8-2 DNP DNP DNP DNP DNP DNP DNP DNP DNP DNP	TRAPPS,RON 11-10-1 12-7-0 0-2-0 0-1-0 8-8-0 3-0-0 11-2-3 3-0-0 2-3-1 4-1-2 0-3-1 7-3-0 16-7-3 14-2-0	WOLFE,MICH 0-0-0 0-0-0 DNP 0-0-0 DNP 1-1-0 9-3-0 2-1-0 0-0-0 DNP 0-1-0 2-0-0 0-1-0 3-1-0	RANSOM,WIL 0-4-0 0-2-0 0-0-0 11-3-1 8-3-0 0-10-0 6-12-0 2-8-1 2-2-0 0-7-0 10-8-0 6-6-0 7-14-0 9-8-0	GUERRA, JOH DNP DNP DNP 0-0-0 DNP DNP 0-0-0 DNP 0-0-0 DNP 2-1-0 DNP DNP DNP DNP DNP DNP DNP DNP DNP	
at Marshall at Ohio State at Western Carolina JACKSON STATE at Northern Kentucky at Mizzou SOUTHERN WESLEYAN at East Carolina LIU BROOKLYN at Coastal Carolina at LSU at McNeese TRUETT MCCONNELL MONTREAT DELAWARE STATE	11/12/16 11/14/16 11/16/16 11/18/16 11/26/16 11-28-16 12/01/16 12/03/16 12/10/16 12/13/16 12/13/16 12/17/16 12/28/16 12/30/16 01/10/17	69-81 63-69 67-59 84-75 82-74 62-52 92-55 56-69 79-56 67-70 66-70 74-66 88-54 101-66 68-69	L W W W W L W L L L	MCALLISTER DNP DNP DNP DNP DNP DNP DNP DN	4-8-1 5-7-1 11-8-2 DNP DNP DNP DNP DNP DNP DNP DNP DNP DNP	TRAPPS,RON 11-10-1 12-7-0 0-2-0 0-1-0 8-8-0 3-0-0 11-2-3 3-0-0 2-3-1 4-1-2 0-3-1 7-3-0 16-7-3 14-2-0 0-2-0	WOLFE,MICH 0-0-0 0-0-0 DNP 0-0-0 DNP 1-1-0 9-3-0 2-1-0 0-0-0 DNP 0-1-0 2-0-0 0-1-0 3-1-0 DNP	RANSOM,WIL 0-4-0 0-2-0 0-0-0 11-3-1 8-3-0 0-10-0 6-12-0 2-8-1 2-2-0 0-7-0 10-8-0 6-6-0 7-14-0 9-8-0 2-5-0	GUERRA, JOH DNP DNP DNP 0-0-0 DNP 0-0-0 DNP 2-1-0 DNP DNP DNP DNP DNP DNP DNP DN	
at Marshall at Ohio State at Western Carolina JACKSON STATE at Northern Kentucky at Mizzou SOUTHERN WESLEYAN at East Carolina LIU BROOKLYN at Coastal Carolina at LSU at McNeese TRUETT MCCONNELL MONTREAT DELAWARE STATE MD. EASTERN SHORE	11/12/16 11/14/16 11/16/16 11/18/16 11/26/16 11-28-16 12/01/16 12/03/16 12/10/16 12/13/16 12/17/16 12/17/16 12/28/16 12/30/16 01/10/17 01/11/17	69-81 63-69 67-59 84-75 82-74 62-52 92-55 56-69 79-56 67-70 66-70 74-66 88-54 101-66 68-69 69-52	L W W W W L U U W U U W	DNP	4-8-1 5-7-1 11-8-2 DNP DNP DNP DNP DNP DNP DNP DNP DNP DNP	TRAPPS,RON 11-10-1 12-7-0 0-2-0 0-1-0 8-8-0 3-0-0 11-2-3 3-0-0 2-3-1 4-1-2 0-3-1 7-3-0 16-7-3 14-2-0 0-2-0 2-1-0	0-0-0 0-0-0 DNP 0-0-0 DNP 1-1-0 9-3-0 2-1-0 0-0-0 DNP 0-1-0 2-0-0 DNP	RANSOM,WIL 0-4-0 0-2-0 0-0-0 11-3-1 8-3-0 0-10-0 6-12-0 2-8-1 2-2-0 0-7-0 10-8-0 6-6-0 7-14-0 9-8-0 2-5-0 4-2-0	GUERRA, JOH DNP DNP 0-0-0 DNP 0-0-0 DNP 0-0-0 DNP 2-1-0 DNP DNP DNP DNP DNP DNP DNP DN	
at Marshall at Ohio State at Western Carolina JACKSON STATE at Northern Kentucky at Mizzou SOUTHERN WESLEYAN at East Carolina LIU BROOKLYN at Coastal Carolina at LSU at McNeese TRUETT MCCONNELL MONTREAT DELAWARE STATE MD. EASTERN SHORE at Norfolk State	11/12/16 11/14/16 11/16/16 11/18/16 11/26/16 11-28-16 12/01/16 12/03/16 12/06/16 12/10/16 12/13/16 12/17/16 12/18/16 12/30/16 01/10/17 01/11/17	69-81 63-69 67-59 84-75 82-74 62-52 92-55 56-69 79-56 67-70 66-70 74-66 88-54 101-66 68-69 69-52 72-57	L L W W W W L L W W W U L L W	MCALLISTER DNP DNP DNP DNP DNP DNP DNP DN	## A-8-1 5-7-1 11-8-2 DNP DNP DNP DNP DNP DNP DNP DN	TRAPPS,RON 11-10-1 12-7-0 0-2-0 0-1-0 8-8-0 3-0-0 11-2-3 3-0-0 2-3-1 4-1-2 0-3-1 7-3-0 16-7-3 14-2-0 0-2-0 2-1-0 2-0-1	0-0-0 0-0-0 DNP 0-0-0 DNP 1-1-0 9-3-0 2-1-0 0-0-0 DNP 0-1-0 2-0-0 DNP	RANSOM,WIL 0-4-0 0-2-0 0-0-0 11-3-1 8-3-0 0-10-0 6-12-0 2-8-1 2-2-0 0-7-0 10-8-0 6-6-0 7-14-0 9-8-0 2-5-0 4-2-0 DNP	GUERRA, JOH DNP DNP DNP 0-0-0 DNP 0-0-0 DNP 2-1-0 DNP DNP DNP DNP DNP DNP DNP DN	
at Marshall at Ohio State at Western Carolina JACKSON STATE at Northern Kentucky at Mizzou SOUTHERN WESLEYAN at East Carolina LIU BROOKLYN at Coastal Carolina at LSU at McNeese TRUETT MCCONNELL MONTREAT DELAWARE STATE MD. EASTERN SHORE at Norfolk State at Hampton	11/12/16 11/14/16 11/16/16 11/18/16 11/26/16 11-28-16 12/01/16 12/03/16 12/03/16 12/10/16 12/13/16 12/17/16 12/13/16 12/13/16 12/17/17 01/11/17 01/10/17	69-81 63-69 67-59 84-75 82-74 62-52 92-55 56-69 79-56 67-70 66-70 74-66 88-54 101-66 68-69 69-52 72-57 64-51	L W W W W L U U W U U W	DNP	4-8-1 5-7-1 11-8-2 DNP DNP DNP DNP DNP DNP DNP DNP DNP DNP	TRAPPS,RON 11-10-1 12-7-0 0-2-0 0-1-0 8-8-0 3-0-0 11-2-3 3-0-0 2-3-1 4-1-2 0-3-1 7-3-0 16-7-3 14-2-0 0-2-1 0-2-1 3-1-0	0-0-0 0-0-0 DNP 0-0-0 DNP 1-1-0 9-3-0 2-1-0 0-0-0 DNP 0-1-0 2-0-0 DNP	RANSOM,WIL 0-4-0 0-2-0 0-0-0 11-3-1 8-3-0 0-10-0 6-12-0 2-8-1 2-2-0 0-7-0 10-8-0 6-6-0 7-14-0 9-8-0 2-5-0 4-2-0	GUERRA, JOH DNP DNP 0-0-0 DNP 0-0-0 DNP 0-0-0 DNP 2-1-0 DNP DNP DNP DNP DNP DNP DNP DN	
at Marshall at Ohio State at Western Carolina JACKSON STATE at Northern Kentucky at Mizzou SOUTHERN WESLEYAN at East Carolina LIU BROOKLYN at Coastal Carolina at LSU at McNeese TRUETT MCCONNELL MONTREAT DELAWARE STATE MD. EASTERN SHORE at Norfolk State at Hampton HOWARD	11/12/16 11/14/16 11/16/16 11/18/16 11/26/16 11-28-16 12/01/16 12/03/16 12/10/16 12/10/16 12/13/16 12/17/16 12/28/16 12/30/16 01/10/17 01/11/17 01/14/17 01/14/17 01/23/17	69-81 63-69 67-59 84-75 82-74 62-52 92-55 56-69 79-56 67-70 66-70 74-66 88-54 101-66 68-69 69-52 72-57 64-51 74-39 82-59	L L W W W W L W W L L W W W W	DNP	## A-8-1 4-8-1 5-7-1 11-8-2 DNP DNP DNP DNP DNP DNP DNP DN	TRAPPS,RON 11-10-1 12-7-0 0-2-0 0-1-0 8-8-0 3-0-0 11-2-3 3-0-0 2-3-1 4-1-2 0-3-1 7-3-0 16-7-3 14-2-0 0-2-0 2-1-0 2-0-1 3-1-0 5-2-0 3-0-1	WOLFE,MICH 0-0-0 0-0-0 DNP 0-0-0 DNP 1-1-0 9-3-0 2-1-0 0-0-0 DNP 0-1-0 2-0-0 0-1-0 3-1-0 DNP DNP DNP DNP DNP DNP DNP 0-0-0 0-0-0	RANSOM,WIL 0-4-0 0-2-0 0-0-0 11-3-1 8-3-0 0-10-0 6-12-0 2-8-1 2-2-0 0-7-0 10-8-0 6-6-0 7-14-0 9-8-0 2-5-0 4-2-0 DNP DNP DNP 2-4-0 0-2-0	GUERRA, JOH DNP DNP DNP 0-0-0 DNP O-0-0 DNP 2-1-0 DNP DNP DNP DNP DNP DNP DNP DN	
at Marshall at Ohio State at Western Carolina JACKSON STATE at Northern Kentucky at Mizzou SOUTHERN WESLEYAN at East Carolina LIU BROOKLYN at Coastal Carolina at LSU at McNeese TRUETT MCCONNELL MONTREAT DELAWARE STATE MD. EASTERN SHORE at Norfolk State at Hampton HOWARD NORTH CAROLINA A&T at Delaware State	11/12/16 11/14/16 11/16/16 11/18/16 11/26/16 11-28-16 12/01/16 12/03/16 12/10/16 12/13/16 12/17/16 12/28/16 12/30/16 01/10/17 01/11/17 01/14/17 01/14/17 01/23/17 01/28/17 01/28/17	69-81 63-69 67-59 84-75 82-74 62-52 92-55 56-69 79-56 67-70 74-66 88-54 101-66 68-69 69-52 72-57 64-51 74-39 82-59 82-74	L L W W W W L W W L L W W W W W W W W W	MCALLISTER DNP DNP DNP DNP DNP DNP DNP DN	## A-8-1 4-8-1 5-7-1 11-8-2 DNP DNP DNP DNP DNP DNP DNP DN	TRAPPS,RON 11-10-1 12-7-0 0-2-0 0-1-0 8-8-0 3-0-0 11-2-3 3-0-0 2-3-1 4-1-2 0-3-1 7-3-0 16-7-3 14-2-0 0-2-0 2-1-0 2-0-1 3-1-0 5-2-0 3-0-1 5-2-2	WOLFE,MICH 0-0-0 0-0-0 DNP 0-0-0 DNP 1-1-0 9-3-0 2-1-0 0-0-0 DNP 0-1-0 2-0-0 0-1-0 3-1-0 DNP	RANSOM,WIL 0-4-0 0-2-0 0-0-0 11-3-1 8-3-0 0-10-0 6-12-0 2-8-1 2-2-0 0-7-0 10-8-0 6-6-0 7-14-0 9-8-0 2-5-0 4-2-0 DNP DNP DNP 2-4-0 0-2-0 2-1-0	GUERRA, JOH DNP DNP DNP O-0-0 DNP DNP 0-0-0 DNP 2-1-0 DNP	
at Marshall at Ohio State at Western Carolina JACKSON STATE at Northern Kentucky at Mizzou SOUTHERN WESLEYAN at East Carolina LIU BROOKLYN at Coastal Carolina at LSU at McNeese TRUETT MCCONNELL MONTREAT DELAWARE STATE MD. EASTERN SHORE at Norfolk State at Hampton HOWARD NORTH CAROLINA A&T at Delaware State at MORGAN STATE	11/12/16 11/14/16 11/16/16 11/18/16 11/26/16 11-28-16 12/03/16 12/03/16 12/10/16 12/13/16 12/17/16 12/17/16 12/28/16 12/30/16 01/10/17 01/11/17 01/14/17 01/16/17 01/23/17 01/23/17 01/30/17 2/4/2017	69-81 63-69 67-59 84-75 82-74 62-52 92-55 56-69 79-56 67-70 66-70 74-66 88-54 101-66 68-69 69-52 72-57 64-51 74-39 82-74 68-62	L L W W W W L W W L L W W W W W W W W W	MCALLISTER DNP DNP DNP DNP DNP DNP DNP DNP DNP DN	4-8-1 5-7-1 11-8-2 DNP DNP DNP DNP DNP DNP DNP DNP DNP DNP	TRAPPS,RON 11-10-1 12-7-0 0-2-0 0-1-0 8-8-0 3-0-0 11-2-3 3-0-0 2-3-1 4-1-2 0-3-1 7-3-0 16-7-3 14-2-0 0-2-0 2-1-0 2-0-1 3-1-0 5-2-0 3-0-1 5-2-2 4-3-0	WOLFE,MICH 0-0-0 0-0-0 DNP 0-0-0 DNP 1-1-0 9-3-0 2-1-0 0-0-0 DNP 0-1-0 2-0-0 0-1-0 3-1-0 DNP	RANSOM,WIL 0-4-0 0-2-0 0-0-0 11-3-1 8-3-0 0-10-0 6-12-0 2-8-1 2-2-0 0-7-0 10-8-0 6-6-0 7-14-0 9-8-0 2-5-0 4-2-0 DNP DNP DNP DNP 0-2-0 2-1-0 4-1-0	GUERRA, JOH DNP DNP DNP O-0-0 DNP O-0-0 DNP 2-1-0 DNP DNP DNP DNP DNP DNP DNP O-0-0 1-2-1 DNP	
at Marshall at Ohio State at Western Carolina JACKSON STATE at Northern Kentucky at Mizzou SOUTHERN WESLEYAN at East Carolina LIU BROOKLYN at Coastal Carolina at LSU at McNeese TRUETT MCCONNELL MONTREAT DELAWARE STATE MD. EASTERN SHORE at Norfolk State at Hampton HOWARD NORTH CAROLINA A&T at Delaware State at MORGAN STATE at Coppin State	11/12/16 11/14/16 11/16/16 11/18/16 11/26/16 11-28-16 12/01/16 12/03/16 12/10/16 12/10/16 12/13/16 12/17/16 12/28/16 12/30/16 01/10/17 01/11/17 01/14/17 01/16/17 01/23/17 01/28/17 01/28/17 01/28/17 01/28/17 01/28/17 01/28/17 01/28/17	69-81 63-69 67-59 84-75 82-74 62-52 92-55 56-69 79-56 67-70 66-70 74-66 88-54 101-66 68-69 69-52 72-57 64-51 74-39 82-59 82-74 68-62 86-77	L L W W W W L W W W W W W W W W W W W W	MCALLISTER DNP DNP DNP DNP DNP DNP DNP DNP DNP DN	## A-8-1 5-7-1 11-8-2 DNP 10-11-3 14-13-0 3-4-0 9-12-0 12-6-0 8-10-0 9-9-1 12-7-0 17-6-0 5-3-0	TRAPPS,RON 11-10-1 12-7-0 0-2-0 0-1-0 8-8-0 3-0-0 11-2-3 3-0-0 2-3-1 4-1-2 0-3-1 7-3-0 16-7-3 14-2-0 0-2-0 2-1-0 2-0-1 3-1-0 5-2-0 3-0-1 5-2-2 4-3-0 18-1-0	WOLFE,MICH 0-0-0 0-0-0 DNP 0-0-0 DNP 1-1-0 9-3-0 2-1-0 0-0-0 DNP 0-1-0 3-1-0 DNP	RANSOM,WIL 0-4-0 0-2-0 0-0-0 11-3-1 8-3-0 0-10-0 6-12-0 2-8-1 2-2-0 0-7-0 10-8-0 6-6-0 7-14-0 9-8-0 2-5-0 4-2-0 DNP DNP DNP 2-4-0 0-2-0 2-1-0 4-1-0 4-3-0	GUERRA, JOH DNP DNP DNP 0-0-0 DNP 0-0-0 DNP 2-1-0 DNP DNP DNP DNP DNP DNP DNP O-0-0 1-2-1 DNP DNP DNP DNP DNP DNP DNP DN	
at Marshall at Ohio State at Western Carolina JACKSON STATE at Northern Kentucky at Mizzou SOUTHERN WESLEYAN at East Carolina LIU BROOKLYN at Coastal Carolina at LSU at McNeese TRUETT MCCONNELL MONTREAT DELAWARE STATE MD. EASTERN SHORE at Norfolk State at Hampton HOWARD NORTH CAROLINA A&T at Delaware State at MORGAN STATE at Coppin State SOUTH CAROLINA ST.	11/12/16 11/14/16 11/16/16 11/18/16 11/26/16 11-28-16 12/01/16 12/03/16 12/06/16 12/10/16 12/13/16 12/17/16 12/13/16 12/17/16 12/30/16 01/10/17 01/14/17 01/16/17 01/16/17 01/28/17 01/28/17 01/30/17 2/4/2017 02/06/17 02/11/17	69-81 63-69 67-59 84-75 82-74 62-52 92-55 56-69 79-56 67-70 66-70 74-66 88-54 101-66 68-69 69-52 72-57 64-51 74-39 82-59 82-74 68-77 85-62	L L W W W W U L W W W W W W W W W W W W	MCALLISTER DNP DNP DNP DNP DNP DNP DNP DNP DNP DN	## A-8-1 4-8-1 5-7-1 11-8-2 DNP DNP DNP DNP DNP DNP DNP DN	TRAPPS,RON 11-10-1 12-7-0 0-2-0 0-1-0 8-8-0 3-0-0 11-2-3 3-0-0 2-3-1 4-1-2 0-3-1 7-3-0 16-7-3 14-2-0 0-2-0 2-1-0 2-0-1 3-1-0 5-2-0 3-0-1 5-2-2 4-3-0 18-1-0 5-4-0	WOLFE,MICH 0-0-0 0-0-0 DNP 0-0-0 DNP 1-1-0 9-3-0 2-1-0 0-0-0 DNP 0-1-0 3-1-0 DNP	RANSOM,WIL 0-4-0 0-2-0 0-0-0 11-3-1 8-3-0 0-10-0 6-12-0 2-8-1 2-2-0 0-7-0 10-8-0 6-6-0 7-14-0 9-8-0 2-5-0 4-2-0 DNP DNP 2-4-0 0-2-0 2-1-0 4-1-0 4-3-0 0-3-0	GUERRA, JOH DNP DNP DNP 0-0-0 DNP 0-0-0 DNP 2-1-0 DNP DNP DNP DNP DNP DNP O-0-0 1-2-1 DNP DNP DNP DNP DNP DNP DNP DN	
at Marshall at Ohio State at Western Carolina JACKSON STATE at Northern Kentucky at Mizzou SOUTHERN WESLEYAN at East Carolina LIU BROOKLYN at Coastal Carolina at LSU at McNeese TRUETT MCCONNELL MONTREAT DELAWARE STATE MD. EASTERN SHORE at Norfolk State at Hampton HOWARD NORTH CAROLINA A&T at Delaware State at MORGAN STATE at Coppin State SOUTH CAROLINA ST. FLORIDA A&M	11/12/16 11/14/16 11/16/16 11/18/16 11/26/16 11-28-16 12/01/16 12/03/16 12/03/16 12/10/16 12/13/16 12/13/16 12/17/16 12/13/16 12/17/16 12/28/16 01/10/17 01/11/17 01/16/17 01/16/17 01/16/17 01/23/17 01/23/17 01/30/17 2/4/2017 02/11/17	69-81 63-69 67-59 84-75 82-74 62-52 92-55 56-69 79-56 67-70 66-70 74-66 88-54 101-66 68-69 69-52 72-57 64-51 74-39 82-59 82-74 68-62 86-77 85-62 78-73	L L W W W W L W W W W W W W W W W W W W	MCALLISTER DNP DNP DNP DNP DNP DNP DNP DN	## A-8-1 4-8-1 5-7-1 11-8-2 DNP DNP DNP DNP DNP DNP DNP DN	TRAPPS,RON 11-10-1 12-7-0 0-2-0 0-1-0 8-8-0 3-0-0 11-2-3 3-0-0 2-3-1 4-1-2 0-3-1 7-3-0 16-7-3 14-2-0 0-2-0 2-1-0 2-0-1 3-1-0 5-2-0 3-0-1 5-2-2 4-3-0 18-1-0 5-4-0 7-4-0	WOLFE,MICH 0-0-0 0-0-0 DNP 0-0-0 DNP 1-1-0 9-3-0 2-1-0 0-0-0 DNP 0-1-0 3-1-0 DNP	RANSOM,WIL 0-4-0 0-2-0 0-0-0 11-3-1 8-3-0 0-10-0 6-12-0 2-8-1 2-2-0 0-7-0 10-8-0 6-6-0 7-14-0 9-8-0 2-5-0 4-2-0 DNP DNP 2-4-0 0-2-0 2-1-0 4-1-0 4-3-0 0-3-0 2-7-0	GUERRA, JOH DNP DNP DNP 0-0-0 DNP DNP 0-0-0 DNP DNP DNP DNP DNP DNP DNP DN	
at Marshall at Ohio State at Western Carolina JACKSON STATE at Northern Kentucky at Mizzou SOUTHERN WESLEYAN at East Carolina LIU BROOKLYN at Coastal Carolina at LSU at McNeese TRUETT MCCONNELL MONTREAT DELAWARE STATE MD. EASTERN SHORE at Norfolk State at Hampton HOWARD NORTH CAROLINA A&T at Delaware State at MORGAN STATE at Coppin State SOUTH CAROLINA ST.	11/12/16 11/14/16 11/16/16 11/18/16 11/26/16 11-28-16 12/01/16 12/03/16 12/10/16 12/10/16 12/13/16 12/17/16 12/13/16 12/17/16 12/13/17 01/10/17 01/11/17 01/11/17 01/16/17 01/16/17 01/23/17 01/28/17 01/28/17 01/28/17 01/28/17 02/06/17 02/11/17 02/13/17 02/13/17 02/13/17	69-81 63-69 67-59 84-75 82-74 62-52 92-55 56-69 79-56 67-70 66-70 74-66 88-54 101-66 68-69 69-52 72-57 64-51 74-39 82-59 82-74 68-77 85-62	L L W W W W L L W W W W W W W W W W W W	MCALLISTER DNP DNP DNP DNP DNP DNP DNP DNP DNP DN	## A-8-1 4-8-1 5-7-1 11-8-2 DNP DNP DNP DNP DNP DNP DNP DN	TRAPPS,RON 11-10-1 12-7-0 0-2-0 0-1-0 8-8-0 3-0-0 11-2-3 3-0-0 2-3-1 4-1-2 0-3-1 7-3-0 16-7-3 14-2-0 0-2-0 2-1-0 2-0-1 3-1-0 5-2-0 3-0-1 5-2-2 4-3-0 18-1-0 5-4-0 7-4-0 3-2-2 3-0-1	WOLFE,MICH 0-0-0 0-0-0 DNP 0-0-0 DNP 1-1-0 9-3-0 2-1-0 0-0-0 DNP 0-1-0 2-0-0 0-1-0 3-1-0 DNP	RANSOM,WIL 0-4-0 0-2-0 0-0-0 11-3-1 8-3-0 0-10-0 6-12-0 2-8-1 2-2-0 0-7-0 10-8-0 6-6-0 7-14-0 9-8-0 2-5-0 4-2-0 DNP DNP 2-4-0 0-2-0 2-1-0 4-1-0 4-3-0 0-3-0 2-7-0 0-0-0 2-3-0	GUERRA, JOH DNP DNP DNP O-0-0 DNP O-0-0 DNP 2-1-0 DNP	
at Marshall at Ohio State at Western Carolina JACKSON STATE at Northern Kentucky at Mizzou SOUTHERN WESLEYAN at East Carolina LIU BROOKLYN at Coastal Carolina at LSU at McNeese TRUETT MCCONNELL MONTREAT DELAWARE STATE MD. EASTERN SHORE at Norfolk State at Hampton HOWARD NORTH CAROLINA A&T at Delaware State at MORGAN STATE at Coppin State SOUTH CAROLINA ST. FLORIDA A&M at Md. Eastern Shore at Howard BETHUNE-COOKMAN	11/12/16 11/14/16 11/16/16 11/18/16 11/26/16 11/26/16 12/03/16 12/03/16 12/10/16 12/13/16 12/13/16 12/17/16 12/13/16 12/13/16 12/13/16 01/10/17 01/11/17 01/14/17 01/16/17 01/16/17 01/23/17 01/23/17 01/23/17 01/23/17 01/30/17 2/4/2017 02/06/17 02/13/17 02/13/17 02/18/17 02/25/17	69-81 63-69 67-59 84-75 82-74 62-52 92-55 56-69 79-56 67-70 66-70 74-66 88-54 101-66 68-69 69-52 72-57 64-51 74-39 82-74 68-62 86-77 85-62 78-73 82-69 66-59 78-63	L L W W W W L W W W W W W W W W W W W W	MCALLISTER DNP DNP DNP DNP DNP DNP DNP DN	## A-8-1 4-8-1 5-7-1 11-8-2 DNP DNP DNP DNP DNP DNP DNP DN	TRAPPS,RON 11-10-1 12-7-0 0-2-0 0-1-0 8-8-0 3-0-0 11-2-3 3-0-0 2-3-1 4-1-2 0-3-1 7-3-0 16-7-3 14-2-0 0-2-0 2-1-0 2-0-1 3-1-0 5-2-0 3-0-1 5-2-2 4-3-0 18-1-0 5-4-0 7-4-0 7-2-0 10-2-0	WOLFE,MICH 0-0-0 0-0-0 DNP 0-0-0 DNP 1-1-0 9-3-0 2-1-0 0-0-0 DNP 0-1-0 2-0-0 0-1-0 3-1-0 DNP	RANSOM,WIL 0-4-0 0-2-0 0-0-0 11-3-1 8-3-0 0-10-0 6-12-0 2-8-1 2-2-0 0-7-0 10-8-0 6-6-0 7-14-0 9-8-0 2-5-0 4-2-0 DNP DNP 2-4-0 0-2-0 2-1-0 4-1-0 4-3-0 0-3-0 2-7-0 0-1-0	GUERRA, JOH DNP DNP DNP O-0-0 DNP O-0-0 DNP 2-1-0 DNP	
at Marshall at Ohio State at Western Carolina JACKSON STATE at Northern Kentucky at Mizzou SOUTHERN WESLEYAN at East Carolina LIU BROOKLYN at Coastal Carolina at LSU at McNeese TRUETT MCCONNELL MONTREAT DELAWARE STATE MD. EASTERN SHORE at Norfolk State at Hampton HOWARD NORTH CAROLINA A&T at Delaware State at MORGAN STATE at Coppin State SOUTH CAROLINA ST. FLORIDA A&M at Md. Eastern Shore at Howard BETHUNE-COOKMAN SAVANNAH STATE	11/12/16 11/14/16 11/16/16 11/18/16 11/26/16 11-28-16 12/01/16 12/03/16 12/10/16 12/13/16 12/17/16 12/17/16 12/17/16 12/17/16 12/13/16 12/30/16 01/10/17 01/11/17 01/14/17 01/16/17 01/23/17 01/28/17 01/28/17 01/28/17 01/28/17 01/28/17 01/28/17 02/11/17 02/13/17 02/13/17 02/18/17 02/25/17 02/25/17	69-81 63-69 67-59 84-75 82-74 62-52 92-55 56-69 79-56 67-70 66-70 74-66 88-54 101-66 68-69 69-52 72-57 64-51 74-39 82-74 68-62 86-77 85-62 78-73 82-69 66-59 78-63 73-74	L L W W W W W L L W W W W W W W W W W W	MCALLISTER DNP DNP DNP DNP DNP DNP DNP DNP DNP DN	## A-8-1 ## B-8-1 ## A-8-1 ## A-8-1 ## A-8-1 ## DNP DNP DNP DNP DNP DNP DNP DNP 10-11-3 ## A-13-0 ## 3-4-0 ## 9-12-0 ## 12-6-0 ## 8-10-0 ## 9-9-1 ## 12-7-0 ## 17-6-0	TRAPPS,RON 11-10-1 12-7-0 0-2-0 0-1-0 8-8-0 3-0-0 11-2-3 3-0-0 2-3-1 4-1-2 0-3-1 7-3-0 16-7-3 14-2-0 0-2-0 2-1-0 2-0-1 3-1-0 5-2-0 3-0-1 5-2-2 4-3-0 18-1-0 5-4-0 7-4-0 3-2-2 3-0-1 0-2-0 5-4-1	0-0-0 0-0-0 0-0-0 DNP 0-0-0 DNP 1-1-0 9-3-0 2-1-0 0-0-0 DNP 0-1-0 3-1-0 3-1-0 DNP	RANSOM,WIL 0-4-0 0-2-0 0-0-0 11-3-1 8-3-0 0-10-0 6-12-0 2-8-1 2-2-0 0-7-0 10-8-0 6-6-0 7-14-0 9-8-0 2-5-0 4-2-0 DNP DNP 2-4-0 0-2-0 2-1-0 4-1-0 4-3-0 0-3-0 2-7-0 0-0-0 2-3-0 0-1-0 2-2-0	GUERRA, JOH DNP DNP DNP 0-0-0 DNP 0-0-0 DNP 0-0-0 DNP	
at Marshall at Ohio State at Western Carolina JACKSON STATE at Northern Kentucky at Mizzou SOUTHERN WESLEYAN at East Carolina LIU BROOKLYN at Coastal Carolina at LSU at McNeese TRUETT MCCONNELL MONTREAT DELAWARE STATE MD. EASTERN SHORE at Norfolk State at Hampton HOWARD NORTH CAROLINA A&T at Delaware State at MORGAN STATE at Coppin State SOUTH CAROLINA ST. FLORIDA A&M at Md. Eastern Shore at Howard BETHUNE-COOKMAN SAVANNAH STATE at North Carolina A&T	11/12/16 11/14/16 11/16/16 11/18/16 11/26/16 11-28-16 12/01/16 12/01/16 12/10/16 12/10/16 12/13/16 12/17/16 12/17/16 12/13/16 12/17/16 12/30/16 01/10/17 01/11/17 01/14/17 01/16/17 01/16/17 01/28/17 01/28/17 01/28/17 02/11/17 02/13/17 02/18/17 02/18/17 02/20/17 02/25/17 02/25/17	69-81 63-69 67-59 84-75 82-74 62-52 92-55 56-69 79-56 67-70 66-70 74-66 88-54 101-66 68-69 69-52 72-57 64-51 74-39 82-59 82-74 68-62 86-77 85-62 78-73 82-69 78-63 73-74 63-68	L L W W W W W L L W W W W W W W W W W W	MCALLISTER DNP DNP DNP DNP DNP DNP DNP DNP DNP DN	## A-8-1 ## B-9 ## DNP ## A-13-0 ## A-3-4-0 ## A-13-0 #	TRAPPS,RON 11-10-1 12-7-0 0-2-0 0-1-0 8-8-0 3-0-0 11-2-3 3-0-0 2-3-1 4-1-2 0-3-1 7-3-0 16-7-3 14-2-0 0-2-0 2-1-0 2-0-1 3-1-0 5-2-0 3-0-1 5-2-2 4-3-0 18-1-0 5-4-0 7-4-0 3-2-2 3-0-1 0-2-0 5-4-1 6-3-0	0-0-0 0-0-0 0-0-0 DNP 0-0-0 DNP 1-1-0 9-3-0 2-1-0 0-0-0 DNP 0-1-0 3-1-0 3-1-0 DNP	RANSOM,WIL 0-4-0 0-2-0 0-0-0 11-3-1 8-3-0 0-10-0 6-12-0 2-8-1 2-2-0 0-7-0 10-8-0 6-6-0 7-14-0 9-8-0 2-5-0 4-2-0 DNP DNP 2-4-0 0-2-0 2-1-0 4-1-0 4-3-0 0-3-0 2-7-0 0-0-0 2-3-0 0-1-0 2-2-0 5-6-0	GUERRA, JOH DNP DNP DNP 0-0-0 DNP 0-0-0 DNP 2-1-0 DNP	
at Marshall at Ohio State at Western Carolina JACKSON STATE at Northern Kentucky at Mizzou SOUTHERN WESLEYAN at East Carolina LIU BROOKLYN at Coastal Carolina at LSU at McNeese TRUETT MCCONNELL MONTREAT DELAWARE STATE MD. EASTERN SHORE at Norfolk State at Hampton HOWARD NORTH CAROLINA A&T at Delaware State at MORGAN STATE at Coppin State SOUTH CAROLINA ST. FLORIDA A&M at Md. Eastern Shore at Howard BETHUNE-COOKMAN SAVANNAH STATE at North Carolina A&T vs Bethune-Cookman	11/12/16 11/14/16 11/16/16 11/18/16 11/26/16 11-28-16 12/01/16 12/01/16 12/10/16 12/10/16 12/13/16 12/17/16 12/13/16 12/17/16 12/30/16 01/10/17 01/14/17 01/16/17 01/16/17 01/28/17 01/30/17 2/4/2017 02/06/17 02/11/17 02/13/17 02/13/17 02/25/17 02/25/17 03/8/17	69-81 63-69 67-59 84-75 82-74 62-52 92-55 56-69 79-56 67-70 66-70 74-66 88-54 101-66 68-69 69-52 72-57 64-51 74-39 82-59 82-74 68-62 78-73 82-69 78-63 73-74 63-68 95-60	L L W W W W L L W W W W W W W W W W W W	MCALLISTER DNP DNP DNP DNP DNP DNP DNP DNP DNP DN	## A-8-1 4-8-1 5-7-1 11-8-2 DNP DNP DNP DNP DNP DNP DNP DN	TRAPPS,RON 11-10-1 12-7-0 0-2-0 0-1-0 8-8-0 3-0-0 11-2-3 3-0-0 2-3-1 4-1-2 0-3-1 7-3-0 16-7-3 14-2-0 0-2-0 2-1-0 2-0-1 3-1-0 5-2-0 3-0-1 5-2-2 4-3-0 18-1-0 5-4-0 7-4-0 3-2-2 3-0-1 0-2-0 5-4-1 6-3-0 9-0-1	0-0-0 0-0-0 0-0-0 DNP 0-0-0 DNP 1-1-0 9-3-0 2-1-0 0-0-0 DNP 0-1-0 3-1-0 DNP	RANSOM,WIL 0-4-0 0-2-0 0-0-0 11-3-1 8-3-0 0-10-0 6-12-0 2-8-1 2-2-0 0-7-0 10-8-0 6-6-0 7-14-0 9-8-0 2-5-0 4-2-0 DNP DNP 2-4-0 0-2-0 2-1-0 4-1-0 4-3-0 0-3-0 2-7-0 0-1-0 2-3-0 0-1-0 2-2-0 5-6-0 4-6-1	GUERRA, JOH DNP DNP DNP O-0-0 DNP O-0-0 DNP 2-1-0 DNP	
at Marshall at Ohio State at Western Carolina JACKSON STATE at Northern Kentucky at Mizzou SOUTHERN WESLEYAN at East Carolina LIU BROOKLYN at Coastal Carolina at LSU at McNeese TRUETT MCCONNELL MONTREAT DELAWARE STATE MD. EASTERN SHORE at Norfolk State at Hampton HOWARD NORTH CAROLINA A&T at Delaware State at MORGAN STATE at Coppin State SOUTH CAROLINA ST. FLORIDA A&M at Md. Eastern Shore at Howard BETHUNE-COOKMAN SAVANNAH STATE at North Carolina A&T	11/12/16 11/14/16 11/16/16 11/18/16 11/26/16 11-28-16 12/01/16 12/01/16 12/10/16 12/10/16 12/13/16 12/17/16 12/17/16 12/13/16 12/17/16 12/30/16 01/10/17 01/11/17 01/14/17 01/16/17 01/16/17 01/28/17 01/28/17 01/28/17 02/11/17 02/13/17 02/18/17 02/18/17 02/20/17 02/25/17 02/25/17	69-81 63-69 67-59 84-75 82-74 62-52 92-55 56-69 79-56 67-70 66-70 74-66 88-54 101-66 68-69 69-52 72-57 64-51 74-39 82-59 82-74 68-62 86-77 85-62 78-73 82-69 78-63 73-74 63-68	L L W W W W L L W W W W W W W W W W W W	MCALLISTER DNP DNP DNP DNP DNP DNP DNP DNP DNP DN	## A-8-1 ## B-9 ## DNP ## A-13-0 ## A-3-4-0 ## A-13-0 #	TRAPPS,RON 11-10-1 12-7-0 0-2-0 0-1-0 8-8-0 3-0-0 11-2-3 3-0-0 2-3-1 4-1-2 0-3-1 7-3-0 16-7-3 14-2-0 0-2-0 2-1-0 2-0-1 3-1-0 5-2-0 3-0-1 5-2-2 4-3-0 18-1-0 5-4-0 7-4-0 3-2-2 3-0-1 0-2-0 5-4-1 6-3-0	0-0-0 0-0-0 0-0-0 DNP 0-0-0 DNP 1-1-0 9-3-0 2-1-0 0-0-0 DNP 0-1-0 3-1-0 3-1-0 DNP	RANSOM,WIL 0-4-0 0-2-0 0-0-0 11-3-1 8-3-0 0-10-0 6-12-0 2-8-1 2-2-0 0-7-0 10-8-0 6-6-0 7-14-0 9-8-0 2-5-0 4-2-0 DNP DNP 2-4-0 0-2-0 2-1-0 4-1-0 4-3-0 0-3-0 2-7-0 0-0-0 2-3-0 0-1-0 2-2-0 5-6-0	GUERRA, JOH DNP DNP DNP 0-0-0 DNP 0-0-0 DNP 2-1-0 DNP	

2016-17 NCCU MEN'S BASKETBALL • PAGE 15 2016-17 RECORD: 25-8, 13-3 MEAC

2016-17 GAME-BY-GAME COMPARISON

Opponent	1st	2nd	Score	Mar	Total FG	FG Pct	3-Pointers	3FG Pct					Rebounds		Assist			Steal	Fouls
Marshall	32/35	37/46	69-81	(12)	27-66/28-59	.409/.475	7-26/8-26	.269/.308	8-17/17-25	.471/.680	40/41	(1)	10/13	13/13	2/5	2/6	24/17		
Ohio State	29/31	34/38	63-69	(6)	25-51/26-56	.490/.464	6-19/6-21	.316/.286	7-9/11-23	.778/.478	32/32	-	10/14	20/13	3/1	4/4	27/16		
Western Carolina	28/28	39/31	67-59	+8	23-48/22-58	.479/.379	5-21/5-25	.238/.200	16-24/10-14	.667/.714	32/33	(1)	11/11	14/15	3/1	7/4	19/19		
JACKSON STATE	37/34	47/41	84-75	+9	28-47/30-61	.596/.492	10-18/8-20	.556/.400	18-27/7-20	.667/.350	30/34	(4)	23/13	12/11	3/2	3/2	18/25		
Northern Kentucky	42/29	40/45	82-74	+8	33-65/26-63	.508/.413	6-15/12-32	.400/.375	10-12/10-21	.833/.476	40/40	-	12/14	7/8	2/5	3/6	20/17		
Mizzou	24/20	38/32	62-52	+10	19-52/17-68	.365/.250	6-22/7-27	.273/.259	18-23/11-20	.783/.550	46/43	+3	11/8	13/6	8/4	1/4	20/21		
SOUTHERN WESLEYAN	46/27	46/28	92-55	+37	34-68/17-57	.500/.298	12-25/5-19	.480/.263	12-17/16-21	.706/.762	39/40	(1)	23/13	8/19	5/5	7/3	21/15		
East Carolina	26/36	30/33	56-69	(13)	21-53/28-60	.396/.467	8-27/8-18	.296/.444	6-11/5-15	.545/.333	29/43	(14)	11/16	17/16	2/3	11/7	17/15		
LIU BROOKLYN	39/24	40/32	79-56	+23	32-57/17-51	.561/.333	6-17/1-13	.353/.077	9-12/21-29	.750/.724	31/33	(2)	20/2	15/19	4/4	7/7	20/17		
Coastal Carolina	32/38	35/32	67-70	(3)	21-62/27-61	.339/.443	12-38/8-23	.316/.348	13-16/8-10	.813/.800	31/46	(15)	9/15	9/15	1/0	6/5	16/14		
LSU	43/36	23/34	66-70	(4)	27-58/29-65	.466/.446	7-22/7-21	.318/.333	5-11/5-11	.455/.455	36/40	(4)	13/13	19/18	6/4	5/8	17/13		
McNeese	35/36	39/30	74-66	+8	26-66/24-57	.394/.421	3-14/4-15	.214/.267	19-22/14-21	.864/.667	41/38	+3	11/13	15/20	1/2	10/3	26/18		
TRUETT MCCONNELL	42/20	46/34	88-54	+34	33-68/17-62	.485/.274	10-25/8-29	.400/.276	12-23/12-19	.522/.632	53/37	+16	18/8	13/15	6/2	5/4	17/19		
MONTREAT	44/23	57/43	101-66	+35	37-79/21-59	.468/.356	9-27/7-25	.333/.280	18-32/17-23	.563/.739	56/36	+20	16/12	9/21	4/5	11/1	20/23		
DELAWARE STATE	33/34	35/35	68-69	(1)	23-60/23-58	.383/.397	9-23/10-23	.391/.435	13-20/13-20	.650/.650	41/37	+4	15/11	17/17	2/0	8/7	16/19		
MD. EASTERN SHORE	34/25	35/27	69-52	+17	23-56/19-53	.411/.358	3-24/5-21	.125/.238	20-24/9-11	.833/.818	37/33	+4	12/9	12/18	4/1	13/6	16/18		
Norfolk State	33/27	39/30	72-57	+15	26-54/25-55	.481/.455	11-25/3-16	.440/.188	9-21/4-7	.429/.571	32/30	+2	14/11	9/14	4/5	8/3	15/18		
Hampton	28/28	36/23	64-51	+13	25-55/17-48	.455/.354	3-12/4-19	.250/.211	11-17/13-20	.647/.650	36/29	+7	7/9	11/12	3/2	1/4	19/18		
HOWARD	51/19	23/20	74-39	+35	26-53/15-53	.491/.283	8-19/1-16	.421/.063	14-19/8-14	.737/.571	38/35	+3	11/4	10/16	2/3	5/6	18/19		
NORTH CAROLINA A&T	39/29	43/30	82-59	+23	28-60/22-53	.467/.415	16-33/7-14	.485/.500	10-17/8-16	.588/.500	35/34	+1	21/13	11/19	3/1	8/3	17/17		
Delaware State	38/21	44/53	82-74	+8	26-55/25-61	.473/.410	8-20/11-26	.400/.423	22-29/13-16	.759/.813	34/38	(4)	12/10	9/11	2/6	6/0	17/24		
MORGAN STATE	31/23	37/39	68-62	+6	24-50/24-63	.480/.381	6-18/7-21	.333/.333	14-18/7-15	.778/.467	38/35	+3	15/11	9/9	3/2	4/4	14/14		
Coppin State	42/27	44/50	86-77	+9	28-50/25-64	.560/.391	9-18/10-30	.500/.333	21-29/17-23	.724/.739	35/33	+2	14/12	16/11	2/3	6/6	18/20		
SOUTH CAROLINA ST.	40/25	45/37	85-62	+23	30-57/25-57	.526/.439	7-21/5-16	.333/.313	18-20/7-11	.900/.636	37/24	+13	14/10	11/10	4/1	3/4	14/18		
FLORIDA A&M	31/33	47/40	78-73	+5	26-60/28-63	.433/.444	8-26/6-11	.308/.545	18-25/11-20	.720/.550	44/37	+7	13/11	13/11	5/4	8/7	18/17		
Md. Eastern Shore	33/35	49/34	82-69	+13	27-49/27-64	.551/.422	10-24/4-24	.417/.167	18-26/11-18	.692/.611	37/32	+5	15/12	16/8	4/2	5/5	17/19		
Howard	39/29	27/30	66-59	+7	25-64/22-67	.391/.328	8-24/4-23	.333/.174	8-17/11-12	.471/.917	46/42	+4	12/5	9/10	1/5	4/5	14/16		
BETHUNE-COOKMAN	28/23	50/40	78-63	+15	29-62/26-66	.468/.394	8-24/5-25	.333/.200	12-17/6-8	.706/.750	44/33	+11	20/7	18/16	5/3	7/7	11/14		
SAVANNAH STATE	36/44	37/30	73-74	(1)	30-71/29-62	.423/.468	4-31/9-26	.129/.346	9-16/7-10	.563/.700	45/35	+10	14/13	14/13	7/2	6/8	13/14		
North Carolina A&T	39/35	24/33	63-68	(5)	20-60/25-57	.333/.439	7-27/4-14	.259/.286	16-24/14-19	.667/.737	40/38	+2	15/7	3/5	4/0	3/2	16/20		
Bethune-Cookman	50/32	45/28	95-60	+35	34-63/20-56	.540/.357	8-18/5-25	.444/.200	19-25/15-21	.760/.714	41/29	+12	20/9	8/15	3/3	6/3	16/23		
Md. Eastern Shore	38/21	39/28	77-49	+28	28-63/17-57	.444/.298	5-17/4-24	.294/.167	16-24/11-15	.667/.733	48/32	+16	14/5	7/15	2/2	9/3	15/18		
Norfolk State	35/38	32/21	67-59	+8	22-56/23-65	.393/.354	5-15/7-20	.333/.350	18-27/6-6	.667/1000	37/44	(7)	10/11	10/17	3/3	7/4	7/20		

Note: Game totals are displayed in the format TEAM/OPPONENT for each category

2016-17 NCCU MEN'S BASKETBALL • PAGE 16 2016-17 RECORD: 25-8, 13-3 MEAC

2016-17 TEAM GAME HIGHS

POINTS	101		MONTREAT (12/30/16)
	95		vs Bethune-Cookman (3/8/17)
	92		SOUTHERN WESLEYAN (12/01/16)
	88		TRUETT MCCONNELL (12/28/16)
	86		at Coppin State (02/06/17)
FIELD GOALS MADE	37		MONTREAT (12/30/16)
	34		vs Bethune-Cookman (3/8/17)
	34		SOUTHERN WESLEYAN (12/01/16)
FIELD GOAL ATTEMPTS	79		MONTREAT (12/30/16)
	71		SAVANNAH STATE (02/27/17)
FIELD GOAL PERCENTAGE	.596	(28-47)	JACKSON STATE (11/18/16)
	.561	(32-57)	LIU BROOKLYN (12/06/16)
3 PT FIELD GOALS MADE	16		NORTH CAROLINA A&T (01/28/17)
	12		at Coastal Carolina (12/10/16)
	12		SOUTHERN WESLEYAN (12/01/16)
3 PT FG ATTEMPTS	38		at Coastal Carolina (12/10/16)
	33		NORTH CAROLINA A&T (01/28/17)
3 PT FG PERCENTAGE	.556	(10-18)	JACKSON STATE (11/18/16)
	.500	(9-18)	at Coppin State (02/06/17)
FREE THROWS MADE	22		at Delaware State (01/30/17)
	21		at Coppin State (02/06/17)
FREE THROW ATTEMPTS	32		MONTREAT (12/30/16)
	29		at Coppin State (02/06/17)
	29		at Delaware State (01/30/17)
FREE THROW PERCENTAGE	.900	(18-20)	SOUTH CAROLINA ST. (02/11/17)
	.864	(19-22)	at McNeese (12/17/16)
REBOUNDS	56		MONTREAT (12/30/16)
	53		TRUETT MCCONNELL (12/28/16)
ASSISTS	23		SOUTHERN WESLEYAN (12/01/16)
	23		JACKSON STATE (11/18/16)
STEALS	13		MD. EASTERN SHORE (01/11/17)
	11		MONTREAT (12/30/16)
	11		at East Carolina (12/03/16)
BLOCKED SHOTS	8		at Mizzou (11-28-16)
	7		SAVANNAH STATE (02/27/17)
TURNOVERS	20		at Ohio State (11/14/16)
	19		at LSU (12/13/16)
FOULS	27		at Ohio State (11/14/16)
	26		at McNeese (12/17/16)

2016-17 NCCU MEN'S BASKETBALL • PAGE 17 2016-17 RECORD: 25-8. 13-3 MEAC

2017 MEAC QUARTERFINAL vs. BETHUNE-COOKMAN

Official Basketball Box Score -- Game Totals -- Final Statistics Bethune-Cookman vs N.C. Central 3/8/17 6:00pm at Scope Arena - Norfolk, Va.

Bethune-Cookman 60 • 10-22

		Total	3-Ptr	ids										
##	Player	FG-FGA	FG-FGA	FT-FTA	Off	Def	Tot	PF	TP	Α	TO	Blk	Stl	Min
02	LEWIS, Diamante *	2-10	0-4	3-4	2	1	3	3	7	3	3	0	0	27
03	TABB,Brandon *	3-12	1-6	0-0	3	4	7	1	7	0	1	0	0	22
12	FORREST, Quinton *	4-9	1-4	4-4	1	1	2	1	13	0	4	0	1	31
15	BAKER,Reggie *	5-11	0-3	3-4	0	2	2	3	13	1	2	0	0	36
32	MANZIE,Ulmer *	3-3	0-0	1-1	3	2	5	4	7	1	2	1	1	15
01	SALAAM, Josue	3-6	3-5	0-0	0	0	0	1	9	0	1	0	0	8
05	HARRIS, Danny	0-2	0-2	1-2	0	0	0	1	1	1	2	0	0	4
21	ALTIDORT, Jeffrey	0-2	0-1	3-4	0	5	5	3	3	3	0	0	1	21
22	SMITH, Houston	0-0	0-0	0-0	0	1	1	3	0	0	0	1	0	19
23	ROSS,Rodney	0-0	0-0	0-2	0	0	0	3	0	0	0	0	0	9
33	SUGGS,Brandon	0-1	0-0	0-0	0	0	0	0	0	0	0	1	0	8
	Team				3	1	4							
	Totals	20-56	5-25	15-21	12	17	29	23	60	9	15	3	3	200

FG % 1st Half: 12-32 37.5% 2nd half: 8-24 33.3% Game: 20-56 35.7% 3FG % 1st Half: 2-13 15.4% 2nd half: 3-12 25.0% Game: 5-25 20.0% FT % 1st Half: 6-7 85.7% 2nd half: 9-14 64.3% Game: 15-21 71.4%

Deadball Rebounds 3

N.C. Central 95 • 23-8

		Total	3-Ptr	Rek	oour	ıds								
##	Player	FG-FGA	FG-FGA	FT-FTA	Off	Def	Tot	PF	TP	Α	TO	Blk	Stl	Min
03	MADISON, Rashaun *	5-9	5-9	0-0	0	2	2	3	15	0	2	0	0	31
05	DICKERSON, Del'vin *	4-7	0-0	5-7	2	4	6	2	13	1	0	1	1	21
10	GRAF, Dajuan *	7-10	0-0	4-5	1	1	2	2	18	9	3	0	3	33
11	COLE, Patrick *	6-18	0-5	5-7	2	9	11	1	17	8	1	0	0	31
25	BENTON, Kyle *	5-8	0-0	0-0	4	1	5	2	10	0	0	2	0	26
01	WIGGINS, C.J.	1-2	0-0	2-2	1	1	2	0	4	0	0	0	0	7
13	RIVAS, Pablo	1-2	0-0	0-0	1	0	1	3	2	0	0	0	0	12
21	McALLISTER, Marius	0-0	0-0	0-0	0	0	0	0	0	0	1	0	0	3
33	TRAPPS, Ron	3-4	3-3	0-0	0	0	0	1	9	1	1	0	1	14
34	WOLFE, Michael	0-1	0-1	0-0	0	1	1	0	0	0	0	0	0	4
42	RANSOM, WIII	2-2	0-0	0-0	2	4	6	1	4	1	0	0	1	14
55	GUERRA, John	0-0	0-0	3-4	1	0	1	1	3	0	0	0	0	4
	Team				0	4	4							
	Totals	34-63	8-18	19-25	14	27	41	16	95	20	8	3	6	200

FG % 1st Half: 20-37 54.1% 2nd half: 14-26 53.8% Game: 34-63 54.0% 3FG % 1st Half: 3-9 33.3% 2nd half: 5-9 55.6% Game: 8-18 44.4% FT % 1st Half: 7-11 63.6% 2nd half: 12-14 85.7% Game: 19-25 76.0%

Deadball Rebounds 4

Officials:

Technical fouls: Bethune-Cookman-None. N.C. Central-None.

Attendance:

Quarterfinals: MEAC Men's Tournament

Score by periods	1st	2nd	Total
Bethune-Cookman	32	28	60
N.C. Central	50	45	95

2016-17 NCCU MEN'S BASKETBALL • PAGE 18 2016-17 RECORD: 25-8. 13-3 MEAC

2017 MEAC SEMIFINAL VS. MD. EASTERN SHORE

Official Basketball Box Score -- Game Totals -- Final Statistics Md. Eastern Shore vs N.C. Central 3/10/17 6:00pm at Scope Arena - Norfolk, Va.

Md. Eastern Shore 49 • 15-16

			Total	3-Ptr		Rek	oun	ids ˌ							
##	Player		FG-FGA	FG-FGA	FT-FTA	Off	Def	Tot	PF	TP	Α	TO	Blk	Stl	Min
01	SEYLAN,Marc	*	2-3	0-0	0-1	1	3	4	0	4	0	0	0	0	9
03	MCINTOSH,Logan	*	1-5	1-2	0-0	1	2	3	1	3	1	3	1	0	29
20	CALDWELL, Dontae	*	0-8	0-3	2-4	0	3	3	4	2	1	1	0	1	25
21	COPELAND, Bakari	*	5-11	1-4	4-5	0	3	3	3	15	1	5	0	0	34
35	TAYLOR, Isaac	*	1-3	0-0	0-0	1	0	1	1	2	0	2	0	0	8
00	ANDINO,Ryan		2-7	1-5	0-0	0	0	0	0	5	1	2	1	0	32
02	RIVERA, Thomas		2-7	1-5	2-2	0	3	3	3	7	1	1	0	0	17
15	JONES,Tyler		3-10	0-3	2-2	2	4	6	1	8	0	1	0	2	28
23	CHAMBERS, Michael		1-3	0-2	1-1	0	1	1	3	3	0	0	0	0	4
24	PECK, Derrico		0-0	0-0	0-0	0	2	2	2	0	0	0	0	0	14
	Team					3	2	5							
	Totals		17-57	4-24	11-15	8	23	31	18	49	5	15	2	3	200

FG % 1st Half: 8-28 28.6% 2nd half: 9-29 31.0% Game: 17-57 29.8% 3FG % 1st Half: 2-14 14.3% 2nd half: 2-10 20.0% Game: 4-24 16.7% FT % 1st Half: 3-3 100.0 2nd half: 8-12 66.7% Game: 11-15 73.3%

Deadball Rebounds 1

N.C. Central 79 • 24-8

		Total	3-Ptr		Rek	oour	ıds							
##	Player	FG-FGA	FG-FGA	FT-FTA	Off	Def	Tot	PF	TP	Α	TO	Blk	Stl	Min
03	MADISON, Rashaun	1-4	1-4	0-0	0	4	4	4	3	1	0	0	0	21
05	DICKERSON, Del'vin	4-8	0-2	3-4	3	5	8	3	11	0	0	1	1	20
10	GRAF, Dajuan	6-10	0-0	2-2	0	2	2	1	14	4	1	0	1	35
11	COLE, Patrick	7-20	3-5	4-6	0	7	7	0	21	6	3	0	5	36
25	BENTON, Kyle	4-6	0-0	4-7	4	4	8	1	12	1	0	1	1	26
01	WIGGINS, C.J.	0-1	0-1	0-0	0	0	0	0	0	1	2	0	0	4
13	RIVAS, Pablo	5-7	0-1	0-0	1	5	6	2	10	0	0	0	0	18
21	McALLISTER, Marius	0-0	0-0	0-0	0	0	0	0	0	0	1	0	0	2
33	TRAPPS, Ron	1-4	1-4	0-0	2	1	3	0	3	1	0	0	0	18
34	WOLFE, Michael	0-0	0-0	1-2	0	0	0	1	1	0	0	0	0	3
42	RANSOM, Will	0-2	0-0	0-1	1	4	5	2	0	0	0	0	0	14
55	GUERRA, John	1-1	0-0	2-2	1	1	2	1	4	0	0	0	1	3
	Team				2	1	3							
	Totals	29-63	5-17	16-24	14	34	48	15	79	14	7	2	9	200

FG % 1st Half: 15-36 41.7% 2nd half: 14-27 51.9% Game: 29-63 46.0% 3FG % 1st Half: 2-7 28.6% 2nd half: 3-10 30.0% Game: 5-17 29.4% FT % 1st Half: 6-10 60.0% 2nd half: 10-14 71.4% Game: 16-24 66.7%

Deadball Rebounds 5,1

Officials: William Humes, Haywood Bostic and Mel Cheatum Technical fouls: Md. Eastern Shore-None. N.C. Central-None.

Attendance:

Semifinals - MEAC Men's Tournament

Score by periods	1st	2nd	Total
Md. Eastern Shore	21	28	49
N.C. Central	38	41	79

2016-17 NCCU MEN'S BASKETBALL • PAGE 19 2016-17 RECORD: 25-8. 13-3 MEAC

2017 MEAC FINAL VS. NORFOLK STATE

Official Basketball Box Score -- Game Totals -- Final Statistics Norfolk State vs N.C. Central 3/11/17 1:00pm at Scope Arena - Norfolk, Va.

Norfolk State 59 • 17-16

		Total	3-Ptr		Rek	ooun	ds							
##	Player	FG-FGA	FG-FGA	FT-FTA	Off	Def	Tot	PF	TP	Α	TO	Blk	Stl	Min
22	LONG, Alex f	4-9	0-0	0-0	3	1	4	2	8	1	2	0	1	22
45	BUTLER, Jordan f	1-4	0-0	0-0	1	6	7	4	2	1	2	2	0	30
02	ROBINSON, Zaynah g	7-19	2-5	2-2	2	4	6	4	18	4	3	0	1	40-
03	WADE, Jonathan g	2-10	1-5	0-0	0	3	3	3	5	2	2	1	0	34
11	OKORO, Kerwin g	4-11	3-7	1-1	2	2	4	3	12	2	2	0	0	24
04	GOSS,Micah	0-0	0-0	0-0	0	0	0	0	0	0	0	0	0	0+
05	GELLINEAU,Bryan	2-3	0-0	0-0	2	1	3	1	4	0	1	0	1	12
13	ALLEN,Stavian	1-2	0-0	0-0	1	0	1	0	2	0	1	0	0	3
24	WILLIAMS, Kyle	2-7	1-3	3-3	2	8	10	2	8	0	4	0	1	22
44	ROBINSON, Dan	0-0	0-0	0-0	2	2	4	1	0	1	0	0	0	13
	Team				0	2	2							
	Totals	23-65	7-20	6-6	15	29	44	20	59	11	17	3	4	200

FG % 1st Half: 14-33 42.4% 2nd half: 9-32 28.1% Game: 23-65 35.4% 3FG % 1st Half: 4-10 40.0% 2nd half: 3-10 30.0% Game: 7-20 35.0% FT % 1st Half: 6-6 100.0 2nd half: 0-0 0.0% Game: 6-6 100.0

Deadball Rebounds 0,1

N.C. Central 67 • 25-8

			Total	3-Ptr		Rel	ooun	ids į							
##	Player		FG-FGA	FG-FGA	FT-FTA	Off	Def	Tot	PF	TP	Α	TO	Blk	Stl	Min
05	DICKERSON, Del'vin	f	2-7	0-3	3-4	1	6	7	0	7	1	0	0	0	24
25	BENTON, Kyle	f	2-9	0-0	4-6	4	4	8	2	8	0	0	2	0	37
03	MADISON, Rashaun	g	4-7	3-6	1-2	0	4	4	0	12	0	2	0	3	36
10	GRAF, Dajuan	g	6-10	1-1	4-6	1	2	3	0	17	4	2	0	2	39
11	COLE, Patrick	g	6-20	1-5	5-7	2	6	8	3	18	3	4	1	1	37
13	RIVAS, Pablo		2-3	0-0	1-2	1	4	5	2	5	1	1	0	1	17
33	TRAPPS, Ron		0-0	0-0	0-0	0	0	0	0	0	1	0	0	0	8
42	RANSOM, Will		0-0	0-0	0-0	0	0	0	0	0	0	0	0	0	2
	Team					1	1	2				1			
	Totals		22-56	5-15	18-27	10	27	37	7	67	10	10	3	7	200

FG % 1st Half: 12-28 42.9% 2nd half: 10-28 35.7% Game: 22-56 39.3% 3FG % 1st Half: 2-8 25.0% 2nd half: 3-7 42.9% Game: 5-15 33.3% FT % 1st Half: 9-13 69.2% 2nd half: 9-14 64.3% Game: 18-27 66.7%

Deadball Rebounds 3

Officials: Terry Moore, Que'z Crawford & Jack Sanders Technical fouls: Norfolk State-None. N.C. Central-None.

Attendance:

MEAC Men's Tournament Championship

Score by periods	1st	2nd	Total
Norfolk State	38	21	59
N.C. Central	35	32	67

2016-17 NCCU MEN'S BASKETBALL • PAGE 20 2016-17 RECORD: 25-8, 13-3 MEAC

2016-17 NCCU MEN'S BASKETBALL RADIO/TY CHART



#0 - RAEKWON HARNEY 6-0 R-Jr. G Winston-Salem, N.C.



#1 - C.J. WIGGINS 5-11 So. G Richmond, Va.



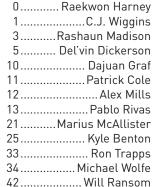
#3 - RASHAUN MADISON 6-0 R-Sr. G Norfolk, Va.



#5 - DEL'VIN DICKERSON 6-5 R-Sr. F Houston, Texas



#10 - DAJUAN GRAF 6-0 R-Sr. G Charlotte, N.C.



NUMERICAL ROSTER



#11 - PATRICK COLE 6-5 R-Sr. G Newark, N.J.



#12 - ALEX MILLS 6-1 Jr. G Laurens, S.C.



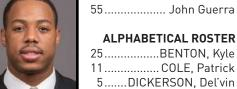
#13 - PABLO RIVAS 6-6 Jr. F Phoenix, Ariz.

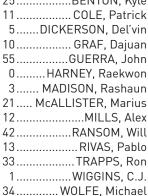


6-4 R-Jr. F Durham, N.C.



#21 - MARIUS McALLISTER #25 - KYLE BENTON 6-7 Sr. F Long Beach, Calif.







#33 - RON TRAPPS 6-4 Sr. G Lancaster, S.C.



#34 - MICHAEL WOLFE 6-8 Jr. F Germantown, Md.



#42 - WILL RANSOM 6-8 R-Sr. F Fort Worth, Texas



#55 - JOHN GUERRA 6-2 So. G Cary, N.C.



LEVELLE MOTON Head Coach 8th Season



LUKE D'ALESSIO Assistant Coach 1st Season



REGGIE SHARP Assistant Coach 1st Season



ERIC WILSON Assistant Coach 2nd Season